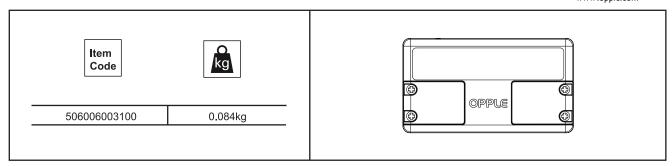
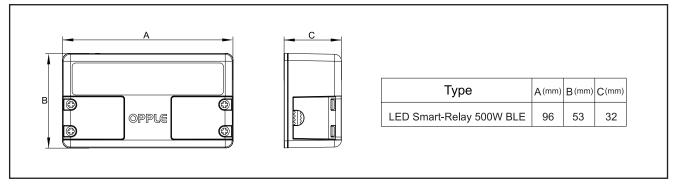



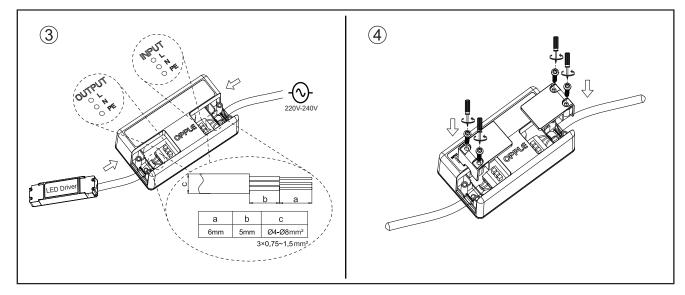
Smart Relay

Version date 03-09-2018 www.opple.com









- The Smart Relay LED indicator will blink if the connected devices surpass the 500W load limit
- To avoid overload, the Smart Relay will automatically shut off if the connected devices load surpasses 600W



Data subject to change

Änderungen vorbehalten











Suzhou Opple Lighting Co.,Ltd. 215200 East Side, Fenyang Road, Fenhu Economic Development Zone, Wujiang City, Jiangsu Province, P.R.China

OPPLE Lighting B.V. Materiaalweg 6-6A 5681 RJ Best The Netherlands service@opple.com www.opple.com