Motion detector M42MR, 230 V, 12-13 m, for flush mounting (SnapFit), white

353-601111

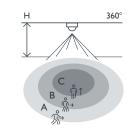
This flat and discrete motion detector is a 1-channel, stand-alone detector for automatic lighting control. The SnapFit mounting bracket ensures a quick and stable mounting in all types of suspended ceilings with or without removable tiles. The detector's settings can be modified using the Niko detector tool app and 2-way Bluetooth® communication between a smartphone and the detector.

Finishing colour: white

- Flat and discrete design
- SnapFit mounting bracket for easy and stable mounting in all types of suspended ceilings with or without removable tiles
- Quick cabling using screwless and easily accessible plug-in terminals
- Screwless strain relief and screwless installation of cable cover
- User-friendly app for settings (iOS/Android)
- 2-way Bluetooth® communication ensures quick modification of settings and live feedback in the app
- Pre-configured functions:
 - adjustable PIR sensitivity (4 levels)
 - event log keeps track of recent changes
- Robust potential-free relay
- Automatic lighting control can be overridden with a 230 V push button different options available
- Settings and configuration can be locked with a PIN code
- Web based portal solution for backing up and exchanging configuration files



Detection range



Н	А	В	С
	Walking	Across	Towards
₽	no la como de la como		ភ្ាំ↑
<u> </u>		W.	Ш, т
2.5 m	ø 13 m	ø11 m	ø 3 m
3.0 m	ø 12 m	ø 12 m	ø 3 m

Measured according to EN/IEC63180



8 Bluetooth'



Technical data


Article number	353-601111	
Input voltage	230 Vac \pm 10 %, 50 Hz	
Detector output	230 V (ON/OFF)	
Maximum power consumption	0.2 W	
Maximum MCB rating	16 A (limited by national installation rules)	
Relay contact	N.O. (max. 10 A), potential-free	
Maximum load incandescent and halogen lamps ($\cos \phi = 1$)	2300 W	
Maximum load fluorescent lamps ($\cos \phi \ge 0.5$)	1200 VA	
Maximum load economy lamps (CFLi)	350 W	
Maximum load LED lamps 230 V	350 W	
Maximum load LED driver	500 VA	
Maximum load electronic transformer	500 VA	
Maximum capacitive load	140 µF	
Maximum switching current	165 A/20 ms – 800 A/200 μs	
Light intensity range	20 lux – 2000 lux, ∞	
Number of channels	1 channel	
Switch-off delay	pulse, 15 s – 2 h, ∞	
Detection angle	360 °	
Detection range (PIR)	ø 12 m from a height of 3 m	
Ambient temperature	-25 - +40 °C	
Mounting method	flush-mounting (SnapFit)	
Mounting height	2 – 3.5 m	
Drill diameter	76 mm	
Minimum flush-mounting depth	56.9 mm	
Colour	white (approximately RAL 9010)	
Dimensions visible (HxWxD)	100 x 100 x 9.5 mm	
Dimensions (HxWxD)	120 x 120 x 66.4 mm	
Maximum range Bluetooth® (free field, depending on the device)	50 m	
Operating frequency	2.4 GHz	
Maximum radio frequency power	-2 dBm	
Protection degree	IP20	
Impact resistance	IK02	
Modification of settings	Niko detector tool app (iOS-Android) and 2-way Bluetooth®	
	communication	
Halogen-free	yes	
Marking	CE	

Accessories

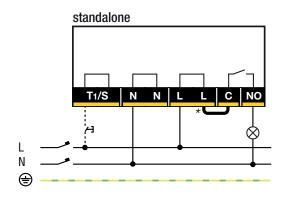
353-990992 Deco ring for flush-mounted P4XMR and M4XMR detectors, black Spring clips for flush-mounted P4XMR, P4XLR, M4XMR and M4XLR detectors (SnapFit) 353-991901



Dimensions



Wiring diagram



www.niko.eu

