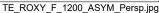
ROXY 1200 ASYM 2000 840

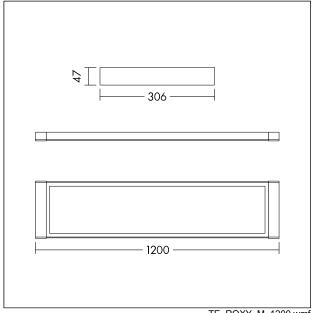
96634873

Surface mounted LED luminaire

Surface mounted LED luminaire for asymmetric light distribution (direct only). Especially designed with PMMA lens and reflector for homogenous black- and whiteboard illumination. Luminaire input power: 16 W, Lifetime: 50.000h L80, Chromaticity tolerance (initial MacAdam): 4. Total luminous flux: 2000 lm, Luminaire efficacy: 125 lm/W, Colour rendering Ra > 80, colour temperature 4000 K. Tool-free installation (piano key terminal for up to 2.5 mm² wires). Flicker free. Suitable for surface, wall and suspension mounting. Wall brackets, continuous row connector and suspension kit available as accessory. Dimensions: 1200 x 306 x 47 mm, weight: 3.5 kg.



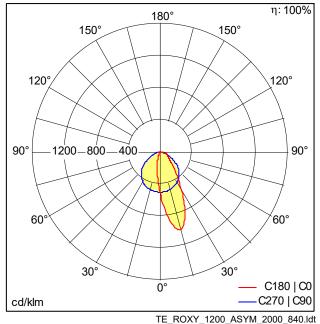




TE_ROXY_M_1200.wmf

Light Distribution

STD - standard



This product contains a light source of energy efficiency class E.

Light Source: LED

· Luminaire luminous flux*: 2000 lm

Luminaire efficacy*: 125 lm/W

Colour Rendering Index min.: 80

• Correlated colour temperature*: 4000 Kelvin

· Chromaticity tolerance (initial MacAdam): 4

• Rated median useful life*: L80 50000 h at 25 °C

Ballast: 1x LED_Con

Luminaire input power*: 16 W Power factor = 0.92

Dimming: Fixed output

Maintenance category CIE 97: D - Enclosed IP2X

Total harmonic distortion (THD): 20.00 %

All values marked with an * are rated values. Connected electrical load and luminous flux are subject to an initial tolerance of +/- 10%, the most similar colour temperature is subject to an initial tolerance of +/- 150K. Unless stated otherwise, the values apply to an ambient temperature of 25°C





