

SLV WORKLIGHT

Brighten up the office with the right light

SLV WORKLIGHT | FLOOR LIGHT





Light distribution: 50% indirect light (Up), 50% direct light (Down).




Daylight and motion sensor (PIR) reduces light output after 30 minutes without motion detection. After a further 30 minutes, the light automatically switches off.



Touch dimmer directly on the light.



Floor light, black Art. no. 1005390



WORKLIGHT FL

Floor light, silver Art. no. 1006343

SLV WORKLIGHT | TABLE LIGHT





WORKLIGHT TL

Table light, white Art. no. 1005394

Light distribution: 50% indirect light (Up), 50% direct light (Down).



Daylight and motion sensor (PIR) reduces light output after 30 minutes without motion detection. After a further 30 minutes, the light automatically switches off.



Touch dimmer directly on the light.



The perfect solution for height-adjustable desks, without drilling.



Click here to see the SLV WORKLIGHT product video

WORKLIGHT TL

Table light, black Art. no. 1005392



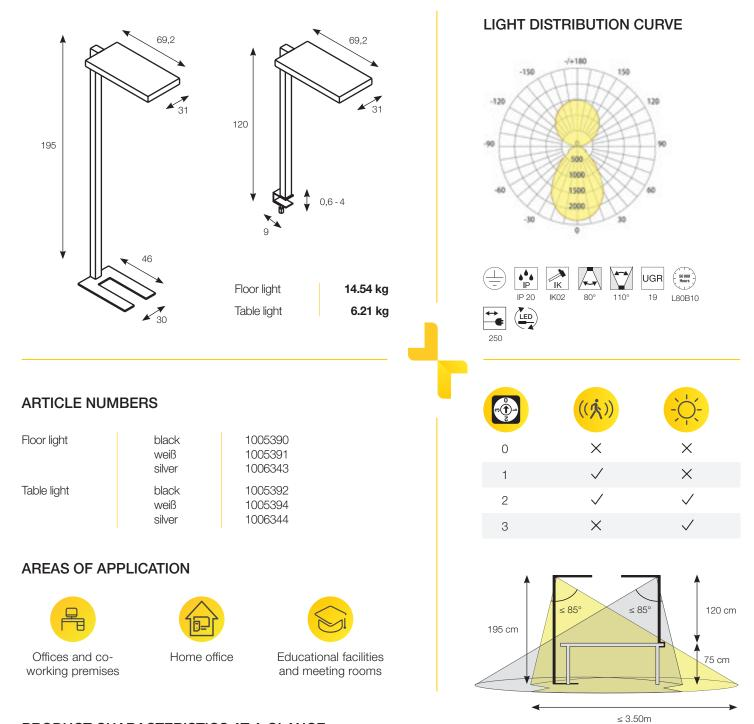


WORKLIGHT TL

Table light, silver Art. no. 1006344

SLV WORKLIGHT | TABLE AND FLOOR LIGHT





PRODUCT CHARACTERISTICS AT A GLANCE

Housing	Aluminium, powder-coated in RAL 9003 and RAL 7021
Control system	Daylight and motion sensor (PIR)
Luminous flux	7500lm (Up: 3800 lm - 80°/ Down: 3800lm - 110°)
Colour temperature	4000K / neutral white
Colour rendering	CRI>80
Glare rating	UGR<19
Glare control	Cone prismatic shield
Supply voltage	200-240V, ~50/60Hz
Power consumption	79W
Llfespan	L80/B10 50.000h
Cable & plug	2.5m connector cable, Schuko plug and T12 plug available in black or white




Pendant light, white Art. no. 1005396



Light distribution: 60% indirect light (Up), 40% direct light (Down).




Suspended ceiling mounting (wire rope connection), max. 2.5 m



WORKLIGHT PD, DALI

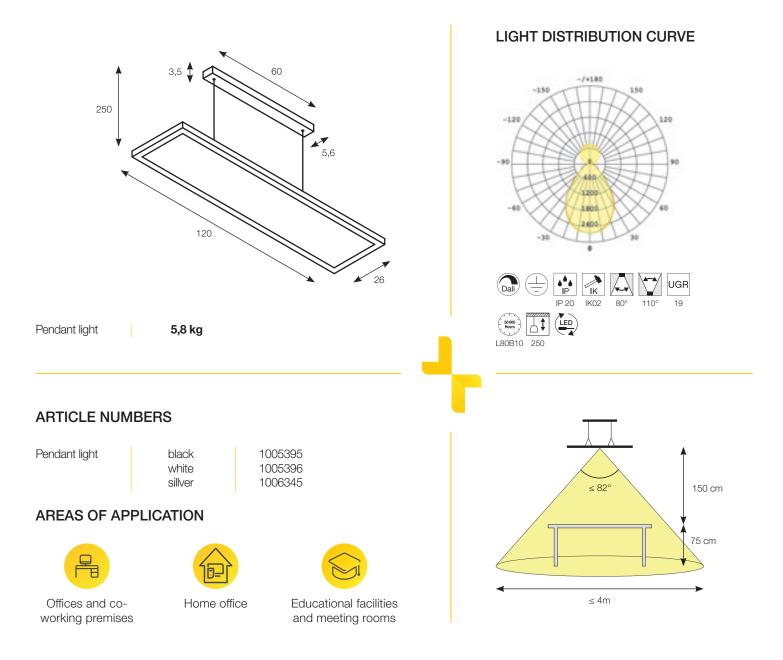
Pendant light, black Art. no. 1005395



WORKLIGHT PD, DALI

Pendant light, silver Art. no. 1006345





PRODUCT CHARACTERISTICS AT A GLANCE

Housing	Aluminium, powder-coated in RAL 9003 and RAL 7021
Control system	DALI, infinitely dimmable
Luminous flux	5000lm (Up: 3000 lm - 80°/ Down: 2000lm - 110°)
Colour temperature	4000K / neutral white
Colour rendering	CRI>80
Glare rating	UGR<19
Glare control	Cone prismatic shield
Supply voltage	200-240V, ~50/60Hz
Power consumption	57W
Llfespan	L80/B10 50.000h
Installation	Suspended ceiling mounting (wire rope connection), max. 2.5 m

A

Please note: The illustrations and information contained in this catalogue are for illustrative purposes only and are not legally binding in terms of colour, shape, design or technical details. All product descriptions and specifications are subject to alteration and errors.

We will be pleased to advise you.

Please contact info@slv.de or +49 (0)2451 4833-333.







5 YEAR WARRANTY*



HIGH DELIVERY PERFORMANCE 24h (GERMANY), 48h (EUROPE)



GERMAN ENGINEERING



WE ARE YOUR WAREHOUSE 98% AVAILABILITY

