



# MASTER VALUE LEDspot MV

# MAS LED spot VLE D 4.9-50W GU10 940 36D

Delivering a warm, halogen-like accent beam, MASTER VALUE is a perfect fit for spot lighting. Thanks to its high CRI, it realizes more natural colors, creating cozy and comfortable ambiences for residential and hospitality projects, and emphasizing the beauty of merchandise in retail. These LED spots MV GU10 have the familiar look and feel of spot lamps, keeping the classic beauty of glass spots and adding the strong performance of LED technology. The dimming function enables you to create the atmosphere you desire, and it works with broad selection of dimmers. MASTER VALUE also offers more energy savings that normal LED spots.

### **Warnings and Safety**

- · Operating temperature range is between -20° C and 45° C ambient
- Only to apply in dry or damp locations and most of open fixtures with lamp-holders that offer sufficient space (10 mm free air space)
- Not intended for use with emergency light fixtures or exit lights

### **Product data**

General Information	
Cap-Base	GU10 [GU10]
Nominal lifetime	25,000 hour(s)
Switching Cycle	50,000
Lighting Technology	LED
Flux measurement reference	Narrow Cone
Light Technical	
Color Code	940 [CCT of 4000K]
Beam Angle (Nom)	36 degree(s)
Luminous Flux	380 lumen
	·

Luminous Intensity (Nom)	700 cd
Color Designation	Cool White (CW)
Correlated Color Temperature (Nom)	4000 K
Luminous Efficacy (rated) (Nom)	85.71 lm/W
Color Consistency	<6
Color rendering index (CRI)	90
LLMF At End Of Nominal Lifetime (Nom)	70 %
Luminous Flux in 90° Cone (Rated)	380 lumen
Operating and Electrical	
Line Frequency	50 to 60 Hz
Luminous Flux in 90° Cone (Rated)  Operating and Electrical	380 lumen

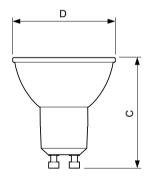
Datasheet, 2023, May 19 data subject to change

# **MASTER VALUE LEDspot MV**

Input Frequency	50 to 60 Hz
Power Consumption	4.9 W
Lamp Current (Nom)	27 mA
Wattage Equivalent	50 W
Starting Time (Nom)	0.5 s
Warm-up time to 60% light	0.5 s
Power Factor (Fraction)	0.8
Voltage (Nom)	220-240 V
Temperature	
T-Case Maximum (Nom)	80 °C
Controls and Dimming	
Dimmable	Only with specific dimmers
Mechanical and Housing	
Bulb Shape	PAR16 [PAR 2 inch/50mm]


Yes
5 kWh
391,889
Yes
Yes
871869670789000
MAS LED spot VLE D 4.9-50W GU10 940 36D
929001349002
1
10
929001349002
MAS LED spot VLE D 4.9-50W GU10 940 36D
MAS LED 3pot VLL D 4.5-30 W 0010 540 50D

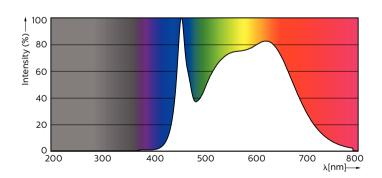
## Dimensional drawing



Product	D	С
MAS LED spot VLE D 4.9-50W GU10 940 36D	50 mm	54 mm

### Photometric data

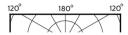




Spectral Power Distribution Colour - MAS LED spot VLE D 4.9-50W GU10 940 36D

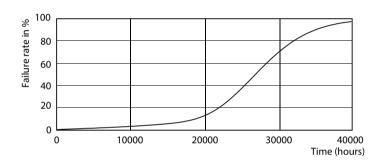
# **MASTER VALUE LEDspot MV**

### Photometric data



Light Distribution Diagram - MAS LED spot VLE D 4.9-50W GU10 940 36D

### Lifetime





Life Expectancy Diagram - MAS LED spot VLE D 4.9-50W GU10 940 36D

Lumen Maintenance Diagram - MAS LED spot VLE D 4.9-50W GU10 940 36D



© 2023 Signify Holding All rights reserved. Signify does not give any representation or warranty as to the accuracy or completeness of the information included herein and shall not be liable for any action in reliance thereon. The information presented in this document is not intended as any commercial offer and does not form part of any quotation or contract, unless otherwise agreed by Signify. Philips and the Philips Shield Emblem are registered trademarks of Koninklijke Philips N.V.