

Soft starters for process and infrastructures from 4 to 900 kW



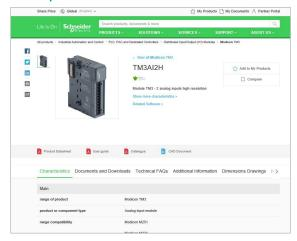


Get technical information about your product



Each commercial reference presented in a catalog contains a hyperlink. Click on it to obtain the technical information of the product:

- Characteristics, Dimensions and drawings, Mounting and clearance,
 Connections and schemas, Performance curves
- Product image, Instruction sheet, User guide, Product certifications, End of life manual



Find your catalog



- With just 3 clicks, you can access the Industrial Automation and Control catalogs, in both English and French
- > Consult digital automation catalogs at Digi-Cat Online



- Up-to-date catalogs
- Embedded product selectors,360° pictures
- · Optimized search by commercial references

Select your training



- > Find the right Training for your needs on our Global website
- > Locate the training center with the selector tool, using this link







Product selector for ATS480

- Easy selection of the ATS480 commercial reference
- Expand it with options and accessories
- Get the Bill of Material in standard format
- · Drop it into the product cart
- Access technical information and documentation



Scan or click on the QR code

EcoStruxure™ Motor Control Configurator

- From your application, select your soft starter reference
- Expand it with coordinated combination, options, and accessories
- · Convert into Bill of Material, add the product to the cart
- Directly access product documentation
- Save, rework, share your solution with unique ID



Scan or click on the QR code

EcoStruxure™ Motor Management Design

- From your project, perform electrical design calculation
- · Compare direct-on-line, soft starter, and variable speed drive
- · Verify starting feasibility from mechanical standpoint
- Verify that power factor and harmonics levels objectives are met
- Build a complete Motor Management solution: circuit breakers, soft starters, drives, contactors, MCC panels, power quality monitoring
- Get a summary report with calculations and recommended offers



Scan or click on the QR code



Discover Altivar

Variable speed drives and soft starters

Altivar variable speed drives and soft starters deliver top performance in motor control applications across machines, processes, and buildings. With built-in intelligence, these smart connected devices gather and share data to improve operational efficiency, safety, and reliability.

Explore our offer

- Altivar Process
- Altivar Machine
- Altivar Building
- Altivar Soft Starters





Superior environmental performance thanks to upgradability and modernization solutions

Altivar™ Soft Starter ATS480 is **RoHS** and **REACH** compliant

- Transparent environment information
- Life Cycle Analysis, compliant with ISO 14025
- Circularity Profile

Altivar™ Soft Starter ATS480 brings key benefits to help you achieve superior upgradable performance by enhancing its embedded functionality and performance capabilities for both hardware and software. ATS480 also extends the service life of ATS48 equipment: ATS480 replaces ATS48 while keeping the same footprint, circuit breaker, contactors, cables, and behavior of the process, making way for evolution.

The additional power options and the cybersecurity-compliant firmware upgradability capabilities of the Altivar Soft Starter ATS480 can help you to maximize process continuity and operation, as well as reduce your operational expenses, by avoiding the need to replace your soft starter or modify your existing installation as a retrofit.

Benefits

- Enable a secure and digital area
- Reduce your engineering time and cost
- Help to secure your operations
- Reduce downtime
- Extend the service life of ATS48 equipment
- Make way for evolution
- Preserve your initial investment







Sustainable performance by design



Experience our offer on

se.com/green-premium

Communication and Wi-Fi modules

The additional communication modules allow you to easily integrate Altivar Soft Starter ATS480 in your scalable automation system. Together with the Wi-Fi access point, they bring easy access to the real data provided by the soft starter, aiding its digitization and easy integration in Industry 4.0 technologies.

Cybersecurity-compliant firmware upgrade

You have the possibility to upgrade the Altivar Soft Starter ATS480 firmware. Available on **se.com**, the firmware is digitally signed and can only be applied if authenticity is verified by the ATS480.

Graphic display terminal and dynamic QR code

In addition to the detailed warnings and detected errors available on the removable plain text display terminal, the graphic display terminal provides contextual troubleshooting and direct access to the appropriate page of the documentation via a dynamic QR code.

Power options (line chokes, bypass contactor)

The power options of Altivar Soft Starter ATS480 bring you the possibility to improve the power quality and efficiency of your installation. These options also improve the continuity of service of the installation and its robustness.

Contents

Altivar Soft Starter ATS480

ΑI	tivar Soft Starter selection guidepage
	General presentationpage 0
	Altivar Soft Starter presentationpage
	Selection criteria
	From an ATS48 commercial reference
	Selection criteria for Altivar Soft Starter ATS480
	Normal and heavy duty applications
	Selection of ATS480 commercial reference
	Special usespage 10
	Soft starter references
	7 71 7 1
	Connection inside delta, not bypassed, motor power in kW page 19
	Connection in-line, not bypassed, motor power in HPpage 20
	Replacement partspage 2
	Configuration and runtime tools
	Plain text display terminal and accessories
	Graphic display terminal and accessories
	DTM and SoMove software
	Options
	Soft starter/option combinations
	Communication buses and networks
	Line chokes
	DNV kits and protective covers
	Firmware update
	Motor starter combinations
	Presentation
	Type 1 coordinationpage 30
	Type 2 coordination
	Line contactor reference table
	Dimensions
	Soft starterspage 48
	Line chokespage 40
Fi	eld services
	A whole world of services by Schneider Electricpage 4
In	dex
	Product reference indexpage 4



Schneider Electric's IoT-enabled, plug-and-play, open, secure, interoperable architecture and platform, in Industries, Infrastructures, Data Centers, and Buildings.

Innovation at every level

EcoStruxure is based on a three-tiered technology stack delivering innovation at every level, from connected products to edge control and apps, analytics, and services.

Together with our hybrid segments approach, this enhances your value around safety, reliability, operational efficiency, sustainability, and connectivity across 6 domains of expertise:

- Power
- IT
- Building
- Plant
- Grid
- Machine

Dedicated architectures and IoT

We tailor our solutions in the form of dedicated reference architectures for plants:

- Management systems
- Power systems
- Data center systems
- Industrial plant and machine systems
- Smart grid systems

The Industrial Internet of Things (IIoT) gives an additional boost to technologies. That's why we provide our customers with an IoT-enabled architecture and platform offering simple, reliable, productive, and cost-efficient solutions.

Cybersecurity solutions

Robust cybersecurity protection is a must, and Schneider Electric's solutions can deliver it, regardless of business type or industry.

The vendor-agnostic services provided by our skilled professionals help to protect your entire critical infrastructure. We help to assess your risk, implement cyber-specific solutions, and maintain your onsite defenses over time, while integrating appropriate IT policies and requirements.

This is our difference and your advantage.

Enhanced safety

With the release of M580 Safety, Schneider Electric further expands the EcoStruxure platform.

This consolidates our position as one of the most trusted industrial safety vendor, with thousands of Modicon and Triconex safety systems protecting the most critical industrial processes globally.





*The Schneider Electric industrial software business and AVEVA have merged to trade as AVEVA Group plc, a UK listed company. The Schneider Electric and Life is On trademarks are owned by Schneider Electric and are being licensed to AVEVA by Schneider Electric.

Life is On | Schneider Electric

Soft starters for asynchronous motors Altivar Soft Starter ranges

Market segments	Simple machines		Industrial machines	Process and infrastructures, demanding machines	
Applications	Simple starting	Simple starting and stopping	Simple starting and stopping for pumps and fans	Controlled starting and stopping for pumps, fans, compressors, mixers, crushers, conveyors	









				The second creed part of the second creed part		seggester
Operational voltage	e range Ue (V)	110480	200480	230440	208600	208690
Operational current range le (A)		325	632	17590	17590	171200
Power range	For 5060Hz line supply (kW/HP)	0.3711/0.515	0.7515/120	4355	4400/3500	4900/31200
	Single-phase 110230 V (kW)	0.372.2	-	-	-	-
	Three-phase 200240 V (kW/HP)	-	0.757.5/110	-	-	-
	Three-phase 200480 V (kW/HP)	0.3711/0.515	-	-	-	-
	Three-phase 208 V (HP)	-	-	-	3150	3400
	Three-phase 230240 V (kW/HP)	-	-	4160/–	4160/5200	4355/5450
	Three-phase 380440 V (kW)	1.111	1.515	7.5355	7.5355	7.5710
	Three-phase 460480 V (HP)	0.515	220	-	10400	101000
	Three-phase 500525 V (kW)	-	-	-	9400	9800
	Three-phase 575 V (<i>HP</i>)	-	-	-	15500	151200
	Three-phase 660690 V (kW)	-	-	-	-	11900
Motor control	Operating cycle	-		Normal duty		Normal duty and heavy duty
	Current limiting	-		350% current rating		500% current rating (700% rated motor current)
	Boost	-		Yes		Yes
	Type of control	Configurable voltage ramp		Configurable voltage ramp		Torque control (TCS = torque control system), voltage control
	Deceleration	Voltage ramp		Voltage ramp		Torque ramp
	Braking	-	-	-		Yes
	Number of controlled phases	1	2	3	3	3
	Connection inside the delta	-	-	Yes	-	Yes
	Bypass	Integrated		Integrated		External with soft starter optimization or without bypass
Functions	Thermal protections	External		Electronic embedded, or with PTC		Electronic embedded, with PTC, or with PT100 2- or 3-wire probes
	Other protections	-		Underload, overload, motor phase le current overload, ground leakage	oss, line phase inversion, excessive acceleration time,	Underload, overload, motor phase loss, line phase inversion, overcurrent, excessive acceleration time, current overload, ground leakage
	Pre-heating	-		-		Yes
	Smoke extraction	-		-		Yes
	Multi-motor cascade	-		-		Yes
	Second motor set	-		Yes		Yes
Communication	Embedded	-	-	Modbus serial link		Modbus serial link
	Option modules	-	-	-		Modbus TCP, EtherNet/IP, PROFINET, PROFIBUS DP V1, CANopen daisy chain, SUB-D, and screw terminal block
Communication an	d runtime tools	2 potentiometers	3 potentiometers	7-segment display, SoMove softwar	e	Plain text display terminal, graphic display terminal (option), DTM (device type manager), SoMove software
Number of I/O	Analog inputs	-	-	1 PTC probe		PTC or PT100 2- or 3-wire probe
	Digital inputs	-	3	3		4
	Analog outputs	-	-	-		1
	Digital outputs	-	1	-		2
	Relay outputs	-	1	2		3
Standards and cert	ifications	IEC/EN 60947-4-2 CE, UL, CSA, C-Tick, and CCC		IEC/EN 60947-4-2, EMC class A CE, UL, CSA, C-Tick, GOST, CCC		IEC/EN 60947-4-2, EMC class A and B C€, cULus, UKCA, CCC, RCM, EAC, DNV, ABS, BV, CCS, REACH, RoHs
References		ATS01N1 • • • •	ATS01N2••••	ATS22●●●Q	ATS22•••S6•	ATS480●●●Y

More technical information on www.se.com



Soft starters for asynchronous motors
Reduce engineering time, help to secure operations



Altivar Soft Starter ATS480 range

Enables a secure and digital area

Altivar Soft Starter ATS480 is the new range of soft starters from Schneider Electric designed to digitize the entire life cycle. Powered digitally by EcoStruxure, ATS480 increases efficiency from selection to maintenance.

Altivar Soft Starter ATS480 had been designed to:

- Respect cybersecurity requirements and usages according to the IEC 62443 standard
- Meet the requirements of the most stringent applications in normal and heavy duty
- Cover the operational voltage range from 208 to 690 V in a single product range up to 1200 A

Extending the service life of ATS48 equipment

Easy replacement of ATS48 by ATS480

- Same footprint and fixings
- > Same I/O
- Same parameters
- > Same application behavior
- Keep the same devices, such as circuit breaker and contactors
- Transfer an ATS48 configuration to the ATS480 using SoMove Converter

Make way for evolution

- Connection to the main fieldbuses on the market
 - Modbus TCP
 - EtherNet/IP
 - CANopen
 - PROFINETPROFIBUS DP
 - Modbus serial
- > Firmware update of the product and options
 - Single update: point-to-point
 - Mass update: multi-point
- Reinforced robustness
 - Conformal coating of printed circuit board
 - Compliance with IEC/EN 60721-3-3 Class 3C3
 - Combination with TeSys Deca and Giga

Reducing engineering time and cost

With EcoStruxure tools, integrated automation system, and ATS480 Device Type Manager, the engineering time is drastically reduced all along the process from selection to project execution.

- It takes just two minutes to select the complete soft starter solution with EcoStruxure Motor Control Configurator: no need to be an expert
- Optimization of the power architecture with EcoStruxure Motor Management Design
 - Analysis of different solutions
 - Selection of the preferred devices according to the architecture
- Definition of the architecture and detailed design with EcoStruxure Plant Builder including the Bill of Material and quotation
- With ATS480 DTM, associated derived function block (DFB), and faceplate:
 - Quickly write the PLC program in EcoStruxure Control Expert
 - Integrate ready-to-use faceplate in AVEVA System Platform
 - Adapt and modify parameters without stopping the installation
 - Set, monitor, and diagnose from the engineering station
 - DFB and faceplate available in General Purpose libraries
- Mass firmware update with EcoStruxure Automation Device Maintenance

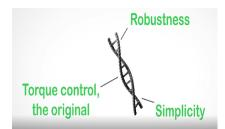




General presentation (continued)

Altivar Soft Starter ATS480

Soft starters for asynchronous motors Reduce engineering time, help to secure operations



Helping to secure operations

The worthy successor of ATS48

Altivar Soft Starter ATS480 has inherited the best of ATS48 recognized and proven attributes:

- Torque control, the original: Pioneer of the torque control system (TCS), the Schneider Electric algorithm has been copied by major manufacturers but is still at the leading edge
- Robustness: In terms of starting capabilities, even in the most demanding applications
- Simplicity: Just set a few parameters displayed in plain text in your language and you are ready to start
- Asset monitoring:
 - Monitoring of the motor with internal electronic thermal relay, PTC, or PT100 probe
 - Monitoring of the mechanics and hydraulics with control of acceleration and deceleration
 - Monitoring of the main supply and others loads connected by reducing the voltage drop during starting

Increased continuity of service

- Bypass according to AC3 for full back-up solution
- No downtime in case of contactor failure: ATS480 thryristors are able to supply the motor during the start and stop phase, but also during steady state operations at the rated speed
- Fast replacement of standard contactor by maintenance technician: no need for complete disassembly of the soft starter to replace an internal contactor



- User account management that includes user authentication, authorization according to the access channels, and strong passwords
- Hardening to restrict ports, functions, or services
- > Threat intelligence to manage cybersecurity-related events
- > Cybersecurity-compliant firmware upgrade

Embedded troubleshooting and digital support

- Easy root cause identification of warnings and detected errors
- Embedded test routine when connected inside motor delta
- Direct access to error page of documentation thanks to dynamic QR code
- > QR code to documentation on the front of the ATS480

Superior sustainability

Altivar Soft Starter ATS480 is a Green Premium product designed to take account of environmental considerations. With the Schneider Electric Green Premium ecolabel, ATS480 meets the following requirements:

- Use of hazardous substances
 - Compliance with the European RoHS directive (2011/65/EU and 2015/863/EU) and RoHS China
 - Compliance with REACH regulation No.1907/2006 for the declaration of substances of very high concern (SVHC), authorization (Annex XIV), and restriction (Annex XVII)
 - In terms of restrictions, Green Premium goes beyond current directives and regulations
- Environmental impact

The Product Environmental Profile (PEP) is a quantitative Type III Environmental Declaration in compliance with ISO 14025 that ensures appropriate reliability and transparency. Based on a Life Cycle Assessment (LCA) of the product along its whole life cycle, the document presents the different impacts such as energy consumption, carbon footprint, consumption of raw materials, and pollution of air, water, and soil.

End-of-Life management

The "ATS480 End-of-life" information document in accordance with IEC 62635 guidance contains the instructions for a responsible disposal of the products and maximizes recycling in a step towards a more circular economy, improving operational efficiency and reducing environmental hazards.

Upgradeability Altivar Soft Starter ATS480 can be upgraded with additional power options or firmware.







Soft starters for asynchronous motors

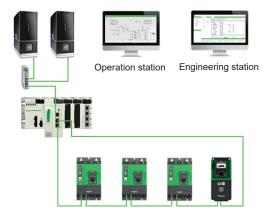












Process, infrastructures, and industrial machines

Altivar Soft Starter ATS480 is specifically designed to meet the requirements of the following market segments:

- Water and wastewater
- Oil and gas
- Mining, minerals, and metals
- Food and beverage
- Marine

ATS480 also meets the needs of industrial machines.

The Altivar Soft Starter ATS480 range increases availability, helps to ensure continuous operations, and reduces downtime thanks to its:

- Torque control
- Simplicity
- Connectivity
- Communication services
- Robustness

Applications

The Altivar Soft Starter ATS480 helps to secure soft starting and stopping even for the most demanding applications, while reducing mechanical wear and fluid shocks in hydraulic applications.

ATS480 features include:

- Sized for normal duty and heavy duty applications
- Controlled acceleration thanks to TCS, the original torque control system
- Controlled deceleration thanks to TCS, the original torque control system
- Efficient dynamic braking and DC injection down to zero speed to stop large inertia application
- Up to 700% motor current starting without tripping
- Boost function to override locked shaft, friction
- Smoke extraction
- Cascade

EcoStruxure Plant integration

The association of Altivar Soft Starter ATS480 with Schneider Electric automation control systems like EcoStruxure Process Expert (for hybrid systems) offers a high-performance, global automation and motor control solution with optimized total cost of ownership (TCO).

The solution provides operational integrity for people, processes, and assets, with improved maintenance support to help reduce downtime and ensure operation continuity.

It offers operational insight by accessing more information to optimize the process. Based on market standards (FDT/DTM, Ethernet, etc.), it is a sustainable, scalable solution that enables processes to be adapted easily and affordably.

An integrated automation system powered by EcoStruxure offers the following benefits:

- More efficient projects
- Optimized operations

Soft starters for asynchronous motors



The offer

The Altivar Soft Starter ATS480 is a controller with six thyristors using the TCS (torque control system) algorithm to control acceleration, deceleration, and stopping of three-phase squirrel cage asynchronous motors up to 900 kW.

- The ATS480 is a cost-effective solution designed to:
- Reduce machine operating costs by reducing mechanical stress and improving machine availability
- Reduce the risk of severe damage by reducing fluid shocks and improving installation availability
- □ Reduce the stress on the electrical distribution system by reducing line current peaks and voltage drops during motor starts

Altivar Soft Starter ATS480 consists of one range only covering:

- Operational voltage from 208 to 690 V
- Operational current from 17 to 1200 A

ATS480 integrates Modbus serial line communication protocols as standard. Each device is equipped with two RJ45 ports for:

- Connection to configuration and firmware update software
- Connection of the plain text display terminal or graphic display terminal
- Connection to a Modbus fieldbus

In addition, the ATS480 is equipped with one slot for a communication module: Modbus TCP, EtherNet/IP, CANopen, PROFINET, or PROFIBUS DP.

Robust

The Altivar Soft Starter ATS480 is designed to adapt to the harshest environments.

- Ambient operating temperature:
- □ -10...+40 °C/+14...104 °F without derating, up to 60 °C/140 °F with derating of 2% per °C above 40 °C/104 °F
- □ -10...+50 °C/+14...122 °F without derating when bypassed, up to 60 °C/140 °F with derating of 2% per °C above 50 °C/122 °F
- Relative humidity without condensing: 5...95%
- Storage and transport temperature: -40...+70 °C/-40...+158 °F
- Withstand to harsh environments:
- ☐ Chemical class 3C3 conforming to IEC/EN 60721-3-3
- ☐ Mechanical class 3S3 conforming to IEC/EN 60721-3-3
- □ Printed circuit boards with protective coating
- Operating altitude:
- □ 0...1,000 m/0...3,281 ft without derating
- $\ \square \ 1,000...4,000 \ m/3,281...13,124 \ \mathit{ft}$ with derating of 1% per 100 m/328 ft
- □ Altitude also has an impact on the overvoltage category of the supply source (see "System earthing arrangement and mains voltage" section below)

System earthing arrangement and mains voltage

To comply with IEC 60947-1, the system earthing arrangement, mains voltage used on the ATS480, and the altitude define the overvoltage category of the supply source.

Mains voltage	System earthing arrangement	Supply source overvoltage category required according to altitude		
		Up to 2,000 m/6,562 ft	From 2,000 m/6,562 ft to 4,000 m/13,124 ft	
208480 V	TT or TN	OVCIII	OVCIII	
	IT or corner grounded	OVCIII	OVCII	
480600 V	TT or TN	OVCIII	OVCII	
	IT or corner grounded	OVCIII	OVCII	
600690 V	TT or TN	OVCIII	OVCII	
	IT or corner grounded	OVCII	-	

The supply source overvoltage category could be reduced by using an appropriate system such an insulation transformer.



Presentation (continued)

Altivar Soft Starter ATS480

Soft starters for asynchronous motors



Altivar Soft Starter ATS480 equipped with optional protective covers

The offer (continued)

Installation

ATS480 is intended to be mounted in a cabinet. The protection rating of the products is as follows:

- IP20 for current rating from 17 to 110 A
- IP00 for current rating from 140 to 1200 A

The units from 140 to 1200 A have unprotected power terminals. For units from 140 to 660 A, these terminals can be fitted with protective covers (see page 33). The protective covers are to be used with eyelet connections.

Electromagnetic compatibility (EMC)

Compliance with electromagnetic compatibility requirements has been incorporated into the design of the Altivar Soft Starter ATS480 to ensure equipment meets CC marking requirements.

Radiated and conducted emissions according to:

- IEC 60947-4-2 class A on all ATS480 ratings
- IEC 60947-4-2 class B from 17 to 170 A ratings (ATS480 must be bypassed at the end of starting)

Certifications

The Altivar Soft Starter ATS480 range has the following certifications: cULus, ϵ , UKCA, CCC, RCM, EAC, DNV, ABS, BV, CCS, REACH, RoHs Europe, RoHs China, PEP ecopassport

Marking: (€, cULus, CCC, EAC, RCM, UKCA, Green Premium

Integrated functions

The Altivar Soft Starter ATS480 includes numerous functions related to monitoring, the application, and start/stop performance, including:

- TCS, the original torque control system: constant control of the torque supplied to the motor during acceleration and deceleration phases (significantly reducing pressure surges)
- Dynamic braking
- Bypassing the soft starter using a contactor at the end of the starting phase whilst maintaining electronic monitoring (bypass function)
- Wide frequency tolerance for generator set power supplies
- Connecting the soft starter inside the motor delta

Application monitoring

- Built-in motor thermal monitoring
- Connection of PTC probes
- Connection of PT100 probes
- Monitoring of the time before restart
- Phase rotation
- Phase loss
- Mains loss
- Excessive starting time locked rotor

Application functions

- Monitoring of underloads and overcurrents during continuous operation
- Smoke extraction
- Main phase inversion
- Boost
- Torque limitation
- Second set of motor parameters
- Motor preheating function
- Warnings
- Forced local mode
- Automatic restart
- Cascade

 Selection guide:
 References:
 Combinations:
 Coordination:
 Dimensions:

 page 4
 page 18
 page 27
 page 35
 page 45

Soft starters for asynchronous motors



Modbus serial link and slot for the communication module



Graphic display terminal



SoMove software

Integration

Fieldbus protocol

- Modbus serial link (embedded) 1
- Standard Modbus
- □ Connection of configuration and runtime tools
- Control of the Altivar Soft Starter ATS480 in automation architectures (PLCs, IPCs, HMIs, etc.) in industrial network protocols for reading/writing data:
 - Diagnostics, supervision, and fieldbus management functions
- The following communication modules are available as an option 2:
- Modbus TCP, EtherNet/IP and its services
 - SNMP, SNTP, BOOTP & DHCP, IP V6, cybersecurity services, FDR
 - Open Ethernet topologies
 - Embedded WebServer
- PROFINET
- □ CANopen
- □ PROFIBUS DP

Integration of configuration and runtime tool

- FDT/DTM technology within EcoStruxure Control Expert (see page 26)
- ATS480 configuration
- □ Diagnostics
- Control
- □ Monitoring

Dialog and configuration tools

- Display terminal
- □ Plain text display terminal delivered as standard mounted on product front face (can be door mounted with IP43 degree of protection using an accessory) for:
 - ATS480 control, adjustment, and configuration
 - Display of current values (motor, I/O, etc.)
 - Diagnostics
 - Configuration storage and download
 - Duplication of the configuration in ATS480
- ☐ Graphic display terminal as separate option for product front face mounting or IP65 door mounting used for:
 - Duplication of an ATS480 configuration of one powered-up ATS480 on another powered-up ATS480
 - Copying configurations from a PC or ATS480 in the graphic display terminal and duplicating them on other ATS480 (the soft starter must be powered on for the duration of the duplication operations)
 - Connection to several drives using multidrop link components
 - ATS480 control, adjustment, and configuration
 - Diagnostics
 - Display of current values (motor, I/O, etc.)
 - Configuration storage and download
 - Access to digital portal via dynamic QR code
- Web server with Modbus TCP, EtherNet/IP communication module
- Easily accessible from any PC, iPhone, iPad, Android system, and major web browsers through the WIFER (Wifi donale)
- □ Network diagnostics in real time
- □ Read/write values
- SoMove software
- Advanced functions for configuration, setup, and maintenance of Altivar Soft Starter ATS480



Soft starters for asynchronous motors



Cybersecurity for your assets

Cybersecurity

Cybersecurity best practices embedded in Altivar Soft Starter ATS480 help to protect the installation against casual or coincidental violations coming from insiders such as well-intentioned and careless employees or contractors with no cybersecurity attack skills: this represents 60% of cyberattacks.

Cybersecurity features help to:

- Enforce authorization of users through:
- User authentication
- □ Administrator override capability for user authorizations
- □ Strong passwords
- □ Passwords encrypted in a non-reversible way
- □ Authorization managed according to channels
- Restrict and disable functions or services:
- □ Sign-in required after a configurable period of inactivity
- $\hfill\Box$ Prohibited or restricted use of ports, protocols
- □ Enabled/disabled services: e.g. SNMP service
- Generate security-related reports:
- □ Cybersecurity events recorded in dedicated database
- □ Reports include user's name, type of operation, time stamp
- □ Warning when storage capacity is approaching
- □ Storage capacity up to 500 logins
- □ 10 years' battery lifetime, warning when low battery is approaching
- Protect authenticity of the firmware through:
- □ Digitally-signed firmware
- □ Cryptographic firmware keys
- □ Original firmware stored in secure location
- ☐ Ensuring that valid firmware is used at each power-up

The cybersecurity settings can be exported as an individual file to be saved and shared with different devices.



Scanning the QR code from a smartphone or tablet

12

Services

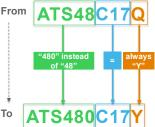
Altivar Soft Starter ATS480 features integrated services to achieve optimum time savings:

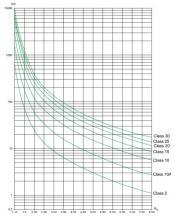
- Native simplicity to set-up and start
- Simplified communication with Modbus TCP, EtherNET/IP communication module: Ethernet port with embedded web server
- Cybersecurity-compliant firmware update:
- ☐ Firmware version available on se.com from Altivar Soft Starter ATS480 web page
- □ Single device firmware update using SoMove
- ☐ Mass firmware deployment using EcoStruxure Automation Device Maintenance
- ☐ Applying the new firmware can be automatic or on order
- □ Firmware update is available on ATS480 products, communication modules, and display terminal languages
- Three QR codes:
 - Access to the digital customer portal: product data sheet, ATS480 ID card, Customer Care Center application
 - Direct access to description of the functions with optional graphic display
 - QR code generated in the event of a detected error (red screen) with optional graphic display terminal: identification of the detected error, probable causes, and remedies

 Selection guide:
 References:
 Combinations:
 Coordination:
 Dimensions:

 page 4
 page 18
 page 27
 page 35
 page 45

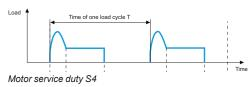
Soft starters for asynchronous motors Selection from ATS48 commercial reference, selection criteria





Motor thermal protection curves (from cold state)





From an ATS48 commercial reference

ATS48 and ATS480 have the same commercial reference structure:

The product range e.g. ATS48 e.g. C17 The current rating

The voltage e.g. Q (Q for 230/415 V or Y for 208/690 V)

To select the ATS480 commercial reference corresponding to the ATS48 reference:

- 1 Replace the ATS48 product range with ATS480
- 2 Keep the same rating
- 3 Always put Y to represent the operational voltage

Examples:

- ATS48M12Q becomes ATS480M12Y
- ATS48D62Y becomes ATS480D62Y

Selection criteria for Altivar Soft Starter ATS480

- The mains voltage
- The rated motor power and rated motor current
- The type of application: normal duty or heavy duty

Select normal duty or heavy duty application

Examples of normal duty and heavy duty applications are given on page 14. Normal duty and heavy duty are differentiated by the required overload that is defined by the following:

- Service duty: continuous or intermittent
- Service factor
- Overcurrent value
- Overcurrent duration

From an application standpoint, the overload is defined depending on the service duty of the motor - S1 (continuous operation) or S4 (intermittent operation) according to the following table:

according to the following table.								
Service type	Overload (star	ting)	Service cycle					
	Overcurrent		No. of starts/h	Conduction				
Normal duty								
S1	4 x ln 3 x ln	23 s 46 s	Continuous operations after sta					
S4	4 x ln 3 x ln	12 s 23 s	10	50%				
Heavy duty								
S1	4 x ln 3 x ln	48 s 90 s	Continuous operations after startin					
S4	4 x ln	25 s	5	50%				

Each application duty has a corresponding motor protection class:

- Normal duty -> motor thermal protection class 10E Heavy duty -> motor thermal protection class 20E

Selection criteria (continued)

Altivar Soft Starter ATS480

Soft starters for asynchronous motors Normal and heavy duty applications

Normal and heavy duty applications

Depending on the type of machine, the applications are categorized as normal duty or heavy duty based on the starting characteristics, which are given as examples only in the table below.

Type of machine	Application	Functions performed by the Altivar Soft Starter ATS480	Starting current (% In)	Starting time (s)
Centrifugal pump	Normal duty	Deceleration (reduction in pressure surges) Detection of underload or reversal of phase rotation direction	300	5 to 15
Piston pump	Normal duty	Control of pump priming and direction of rotation	350	5 to 10
Fan	Normal duty Heavy duty if > 30 s	Detection of overloads caused by clogging or underloads (motor/fan transmission broken) Braking torque on stopping	300	10 to 40
Cold compressor	Normal duty	Monitoring, even for special motors	300	5 to 10
Screw compressor	Normal duty	Detection of reversal of phase rotation direction Contact for automatic draining on stopping	300	3 to 20
Centrifugal compressor	Normal duty Heavy duty if > 30 s	Detection of reversal of phase rotation direction Contact for automatic draining on stopping	350	10 to 40
Piston compressor	Normal duty	Detection of reversal of phase rotation direction Contact for automatic draining on stopping	350	5 to 10
Conveyor, transporter	Normal duty	Monitoring of overloads for incident detection or underloads for break detection	300	3 to 10
Lifting screw	Normal duty	Monitoring of overloads for hard spot detection or underloads for break detection	300	3 to 10
Drag lift	Normal duty	Monitoring of overloads for jamming detection or underloads for break detection	400	2 to 10
Lift	Normal duty	Monitoring of overloads for jamming detection or underloads for break detection Constant starting with variable load	350	5 to 10
Circular saw, band saw	Normal duty Heavy duty if > 30 s	Braking for fast stop	300	10 to 60
Pulper, butchery cutter	Heavy duty	Torque control on starting	400	3 to 10
Agitator	Normal duty	The current display indicates the density of the material	350	5 to 20
Mixer	Normal duty	The current display indicates the density of the material	350	5 to 10
Grinder	Heavy duty	Braking to limit vibrations during stopping, monitoring of overloads for jamming detection	450	5 to 60
Crusher	Heavy duty	Braking to limit vibrations during stopping, monitoring of overloads for jamming detection	400	10 to 40
Refiner	Normal duty	Torque control on starting and stopping	300	5 to 30
Press	Heavy duty	Braking to increase the number of cycles	400	20 to 60

Soft starters for asynchronous motors Selection of ATS480 commercial reference

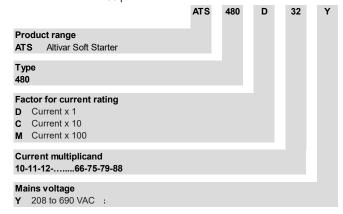
Selection of ATS480 commercial reference

Once the appropriate application has been selected from the previous page, select the Altivar Soft Starter ATS480 from page 18 according to the supply voltage and the motor power. Check that the rated motor current is lower than the operational current of the ATS480.

The Altivar Soft Starter ATS480 is designed to respect the operations shown in the table in the "Select normal duty or heavy duty application" section on page 13 without triggering an overheat error and without bypass at 40 °C/104 °F max. and at an altitude of 1,000 m/3,280 ft. Above those limits it is necessary to derate the operational current of the soft starter as follows:

- derating of 2% per °C above 40 °C/104 °F up to 60 °C/140 °F
- derating of 1% per 100 m/328 ft up to 4,000 m/13,124 ft

Breakdown of ATS480 product reference



For example, for the reference ATS480C17Y, the current rating is 170 A (17 x 10). The current rating is defined as the rated operational current in normal duty, in-line, not bypassed at 40 $^{\circ}$ C/104 $^{\circ}$ F.

Optimizing the selection when bypassed

When bypassed, the Altivar Soft Starter ATS480 rating selection can be optimized. The thyristors were chosen not only to supply the motor during starting and stopping but also during steady state operations. However, the soft starter can be bypassed by a contactor at the end of starting (to limit the heat dissipated by the soft starter). The bypass contactor is controlled by the soft starter: the current measurements and monitoring mechanisms remain active when the soft starter is bypassed.

When bypassed, the ATS480 can supply a higher power motor. Example of an 11 kW motor at 400 V:

- In normal duty:
- □ Select ATS480D22Y if not bypassed
- □ Select ATS480D17Y if bypassed and check that the current limiting is in accordance with the starting requirement
- In heavy duty:
- □ Select ATS480D32Y if not bypassed
- Select ATS480D22Y if bypassed and check that the current limiting is in accordance with the starting requirement

Soft starters for asynchronous motors Special uses

Special uses

Other use cases that influence the selection of the Altivar Soft Starter ATS480:

Connection inside the delta of the motor

In addition to the most frequently encountered wiring layouts, where the soft starter is installed in the line supply of the motor and the motor is connected in star or delta configuration, the ATS480 can be wired to the motor delta terminal in series with each winding (see the application diagram below). The soft starter current is lower than the line current absorbed by the motor by a ratio of $\sqrt{3}$. This type of installation enables a soft starter with a lower rating to be used.

Example: For a 400 V/110 kW motor with a line current of 195 A (current indicated on the motor nameplate for the delta connection), the current in each winding is equal to $195/\sqrt{3}$, i.e. 114 A.

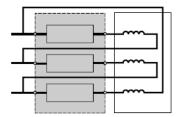
Select the soft starter rating with a maximum permanent rated current just above this current, i.e. 140 A (ATS 48C14Y for a normal duty application).

If bypassed, ATS480C11Y can be used provided that the current limiting is in accordance with the starting requirement.

To avoid making this calculation, simply use the table on page 18.

This type of installation only permits freewheel stopping and is not compatible with the cascade and preheating functions.

ATS 480...Y Motor



Soft starter wired in series with the motor windings.

Note: The rated current and current limiting settings as well as the current displayed during operation are on-line values (so do not have to be calculated by the user).

For this type of installation, observe the wiring scheme and the associated recommendations on page 35.

Motors in parallel

Motors may be connected in parallel provided that the power limit of the soft starter is not exceeded (the sum of the motor currents must not exceed the rated current of the soft starter selected depending on the type of application). Install an external overload relay for each motor.

Brush motor

The Altivar Soft Starter ATS480 can operate with a bypassed rotor resistance motor or with a resistance lug. The starting torque is modified in accordance with the rotor resistance. If necessary, maintain a low resistance in the rotor winding to obtain the required torque to overcome the resistive torque on starting.

A bypassed brush motor has a very low starting torque. A high stator current is required to obtain the sufficient starting torque.

Oversize the soft starter so that the current limiting value is seven times that of the rated current.

Note: Check that the motor starting torque, equal to seven times the rated current, is greater than the resistive torque.

Note: The ATS480 torque control enables excellent soft starting despite the current limit being seven times the rated current required to start the motor.

Selection criteria (continued)

Altivar Soft Starter ATS480

Soft starters for asynchronous motors Special uses

Special uses (continued)

Dahlander motor and 2-speed motor

The ATS480 can operate with a 2-speed motor. A motor demagnetization period must elapse before changing from low speed to high speed in order to avoid antiphases between the mains supply and the motor, which would generate very high currents.

The ATS480 can save two sets of motor parameters that can be selected to optimize start/stop at both speeds.

Select the soft starter using the three main criteria.

Very long motor cable

Very long motor cables cause voltage drops due to the resistance of the cable. If the voltage drop is significant, it could affect the current consumption and the torque available. This must therefore be taken into account when selecting the motor and the soft starter.

Soft starters in parallel on the same line supply

If several soft starters are installed on the same line supply, line chokes should be installed between the transformer and the soft starter (see page 32).

Restricted use

Do not use the Altivar Soft Starter ATS480 upstream of loads other than motors (for example, transformers and resistors are not allowed).

Do not connect power factor correction capacitors to the terminals of a motor controlled by an Altivar Soft Starter ATS480.



Soft starters for asynchronous motors Connection in-line, not bypassed Motor power in kW

viotor n	ameplat	е					ATS480			
	peration notor po	al voltag wer	e (Ue)				Reference	Operational rated current (le)	Power dissipated at le	Weigh
230 V	400 V	440 V	500 V	525 V	660 V	690 V				
kW	kW	kW	kW	kW	kW	kW		Α	W	kg/lb
Norm	al duty	applicat	ions							
4	7.5	7.5	9	9	11	15	ATS480D17Y	17	38	4.900/10.8
5.5	11	11	11	11	15	18.5	ATS480D22Y	22	54	4.900/10.8
7.5	15	15	18.5	18.5	22	22	ATS480D32Y	32	84	4.900/10.8
9	18.5	18.5	22	22	30	30	ATS480D38Y	38	96	4.900/10.8
11	22	22	30	30	37	37	ATS480D47Y	47	122	4.900/10.8
15	30	30	37	37	45	45	ATS480D62Y	62	181	8.300/18.2
18.5	37	37	45	45	55	55	ATS480D75Y	75	225	8.300/18.2
22	45	45	55	55	75	75	ATS480D88Y	88	270	8.300/18.2
30	55	55	75	75	90	90	ATS480C11Y	110	302	8.300/18.2
37	75	75	90	90	110	110	ATS480C14Y	140	366	12.4/27.3
45	90	90	110	110	132	160	ATS480C17Y	170	459	12.4/27.3
55	110	110	132	132	160	200	ATS480C21Y	210	560	18.2/40.1
75	132	132	160	160	220	250	ATS480C25Y	250	675	18.2/40.1
90	160	160	220	220	250	315	ATS480C32Y	320	882	18.2/40.
110	220	220	250	250	355	400	ATS480C41Y	410	1319	51.4/113.3
132	250	250	315	315	400	500	ATS480C48Y	480	1366	51.4/113.
160	315	355	400	400	560	560	ATS480C59Y	590	1711	51.4/113.
_	355	400	_	_	630	630	ATS480C66Y	660	1938	51.4/113.3
220	400	500	500	500	710	710	ATS480C79Y	790	2517	115.0/253.5
250	500	630	630	630	900	900	ATS480M10Y	1000	2845	115.0/253.5
355	630	710	800	800	_	_	ATS480M12Y	1200	3472	115.0/253.5
		pplication		000				.200	· · · ·	110.07200.
neavy 3	5.5	5.5	7.5	7.5	9	11	ATS480D17Y	12	26	4.900/10.8
4	7.5	7.5	9	9	11	15	ATS480D22Y	17	39	4.900/10.8
5.5	11	11	11	11	15	18.5	ATS480D32Y	22	54	4.900/10.8
							ATS480D38Y			
7.5	15	15	18.5	18.5	22	22		32	79	4.900/10.8
9	18.5	18.5	22	22	30	30	ATS480D47Y	38	96	4.900/10.8
11	22	22	30	30	37	37	ATS480D62Y	47	133	8.300/18.2
15	30	30	37	37	45	45	ATS480D75Y	62	181	8.300/18.2
18.5	37	37	45	45	55	55	ATS480D88Y	75	225	8.300/18.2
22	45	45	55	55	75	75	ATS480C11Y	88	232	8.300/18.2
30	55	55	75	75	90	90	ATS480C14Y	110	286	12.4/27.3
37	75	75	90	90	110	110	ATS480C17Y	140	371	12.4/27.3
45	90	90	110	110	132	160	ATS480C21Y	170	448	18.2/40.1
55	110	110	132	132	160	200	ATS480C25Y	210	560	18.2/40.1
75	132	132	160	160	220	250	ATS480C32Y	250	675	18.2/40.1
90	160	160	220	220	250	315	ATS480C41Y	320	997	51.4/113.3
110	220	220	250	250	355	400	ATS480C48Y	410	1152	51.4/113.3
132	250	250	315	315	400	500	ATS480C59Y	480	1366	51.4/113.3
160	315	355	400	400	560	560	ATS480C66Y	590	1711	51.4/113.
_	355	400	_	_	630	630	ATS480C79Y	660	2053	115.0/253.
220	400	500	500	500	710	710	ATS480M10Y	790	2205	115.0/253.5

Selection guide: page 4

page 8

Combinations: page 27

page 35

page 45

Soft starters for asynchronous motors Connection inside delta, not bypassed Motor power in kW

Motor name	eplate	ATS480			
Rated opera Rated moto	ational voltage (Ue) r power	Reference	Operational rated current (le)	Power dissipated at le	Weight
230 V	400 V				
kW	kW		Α	W	kg/lb
	uty applications				
7.5	15	ATS480D17Y	17	38	4.900/10.8
9	18.5	ATS480D22Y	22	54	4.900/10.8
15	22	ATS480D32Y	32	84	4.900/10.8
18.5	30	ATS480D38Y	38	96	4.900/10.8
22	45	ATS480D47Y	47	122	4.900/10.8
30	55	ATS480D62Y	62	181	8.300/18.2
37	55	ATS480D75Y	75	225	8.300/18.2
45	75	ATS480D88Y	88	270	8.300/18.2
55	90	ATS480C11Y	110	302	8.300/18.2
75	110	ATS480C14Y	140	366	12.4/27.3
90	132	ATS480C17Y	170	459	12.4/27.3
110	160	ATS480C21Y	210	560	18.2/40.1
132	220	ATS480C25Y	250	675	18.2/40.1
160	250	ATS480C32Y	320	882	18.2/40.1
220	315	ATS480C41Y	410	1319	51.4/113.3
250	355	ATS480C48Y	480	1366	51.4/113.3
_	400	ATS480C59Y	590	1711	51.4/113.3
315	500	ATS480C66Y	660	1938	51.4/113.3
355	630	ATS480C79Y	790	2517	115.0/253.5
	710	ATS480M10Y	1000	2845	115.0/253.5
500	710	ATS480M12Y	1200	3472	115.0/253.5
	-	A15460W121	1200	3472	110.0/200.0
-	ty applications	.==	10	•	4.000/40
5.5	11	ATS480D17Y	12	26	4.900/10.8
7.5	15	ATS480D22Y	17	39	4.900/10.8
9	18.5	ATS480D32Y	22	54	4.900/10.8
15	22	ATS480D38Y	32	79	4.900/10.8
18.5	30	ATS480D47Y	38	96	8.300/18.2
22	45	ATS480D62Y	47	133	8.300/18.2
30	55	ATS480D75Y	62	181	8.300/18.2
37	55	ATS480D88Y	75	225	8.300/18.2
45	75	ATS480C11Y	88	232	8.300/18.2
55	90	ATS480C14Y	110	286	12.4/27.3
75	110	ATS480C17Y	140	371	12.4/27.3
90	132	ATS480C21Y	170	448	18.2/40.1
110	160	ATS480C25Y	210	560	18.2/40.1
132	220	ATS480C32Y	250	675	18.2/40.1
160	250	ATS480C41Y	320	997	51.4/113.3
220	315	ATS480C48Y	410	1152	51.4/113.3
250	355	ATS480C59Y	480	1366	51.4/113.3
_	400	ATS480C66Y	590	1711	51.4/113.3
315	500	ATS480C79Y	660	2053	115.0/253.5
355	630	ATS480M10Y	790	2205	115.0/253.5
000	000	ATOGOMITOT	130	2200	110.0/200.0

 Selection guide:
 Presentation:
 Combinations:
 Coordination:
 Dimensions:

 page 4
 page 8
 page 27
 page 35
 page 45

Soft starters for asynchronous motors Connection in-line, not bypassed Motor power in HP

ATS4	80 in-lin	e, not by	passed				
Motor n	ameplate			ATS480			
Rated m	perational v notor power	<u> </u>		Reference	Operational rated current (le)	Power dissipated at le	Weight
208 V	230 V	460 V	575 V	_	A	W	kg/lb
HP Norm:	<i>HP</i> al duty app	HP	HP		A	VV	Kg/ID
3	5 5	10	15	ATS480D17Y	17	38	4.900/10.8
5	7.5	15	20	ATS480D22Y	22	54	4.900/10.8
7.5	10	20	25	ATS480D32Y	32	84	4.900/10.8
10	_	25	30	ATS480D38Y	38	96	4.900/10.8
_	15	30	40	ATS480D47Y	47	122	4.900/10.8
15	20	40	50	ATS480D62Y	62	181	8.300/18.2
20	25	50	60	ATS480D75Y	75	225	8.300/18.2
25	30	60	75	ATS480D88Y	88	270	8.300/18.2
30	40	75	100	ATS480C11Y	110	302	8.300/18.2
40	50	100	125	ATS480C14Y	140	366	12.4/27.3
50	60	125	150	ATS480C17Y	170	459	12.4/27.3
60	75	150	200	ATS480C21Y	210	560	18.2/40.1
75	100	200	250	ATS480C25Y	250	675	18.2/40.1
100	125	250	300	ATS480C32Y	320	882	18.2/40.1
125	150	300	350	ATS480C41Y	410	1319	51.4/113.3
150	_	350	400	ATS480C48Y	480	1366	51.4/113.3
_	200	400	500	ATS480C59Y	590	1711	51.4/113.3
200	250	500	600	ATS480C66Y	660	1938	51.4/113.3
250	300	600	800	ATS480C79Y	790	2517	115.0/253.5
350	350	800	1000	ATS480M10Y	1000	2845	115.0/253.5
400	450	1000	1200	ATS480M12Y	1200	3472	115.0/253.5
	duty appl		7200	7(10-100)(1121	1200	0472	110.0/200.0
2	3	7.5	10	ATS480D17Y	12	26	4.900/10.8
3	5	10	15	ATS480D22Y	17	39	4.900/10.8
5	7.5	15	20	ATS480D32Y	22	54	4.900/10.8
7.5	10	20	25	ATS480D38Y	32	79	4.900/10.8
10	_	25	30	ATS480D47Y	38	96	8.300/18.2
_	15	30	40	ATS480D62Y	47	133	8.300/18.2
15	20	40	50	ATS480D75Y	62	181	8.300/18.2
20	25	50	60	ATS480D88Y	75	225	8.300/18.2
25	30	60	75	ATS480C11Y	88	232	8.300/18.2
30	40	75	100	ATS480C14Y	110	286	12.4/27.3
40	50	100	125	ATS480C17Y	140	371	12.4/27.3
50	60	125	150	ATS480C21Y	170	448	18.2/40.1
60	75	150	200	ATS480C25Y	210	560	18.2/40.1
75	100	200	250	ATS480C32Y	250	675	18.2/40.1
100	125	250	300	ATS480C321	320	997	51.4/113.3
				ATS480C48Y			51.4/113.3
125	150	300	350		410	1152	
150	-	350	400	ATS480C59Y ATS480C66Y	480	1366	51.4/113.3
-	200	400	500		590	1711	51.4/113.3
200	250	500	600	ATS480C79Y	660	2053	115.0/253.5
250	300	600	800	ATS480M10Y	790	2205	115.0/253.5
350	350	800	1000	ATS480M12Y	1045	2845	115.0/253.5

Selection guide:

Presentation: page 8

Combinations:

Coordination: page 35

Dimensions:

Soft starters for asynchronous motors Replacement parts



Replacement parts			
Description	Corresponding soft starter	Reference	Weight
			kg/lb
Fan kit + instruction sheet	ATS480D32YD38Y	VZ3V481	0.270/0.595
	ATS480D47Y	VZ3V4811	0.255/0.562
	ATS480D62YC11Y	VZ3V482	0.430/0.948
	ATS480C14YC17Y	VZ3V483	0.460/1.014
	ATS480C21YC32Y	VZ3V484	0.670/1.477
	ATS480C41YC66Y	VZ3V485	1.400/3.100
	ATS480C79YM12Y (two kits necessary to replace all fans)	VZ3V485	1.400/3.100
Control terminal strips	All ATS480	VY1G480C01	0.110/0.243
Control blocks plastic covers	All ATS480	VY1G480M01	0.230/0.507
Control block + instruction sheet	All ATS480	VX4G4801	0.390/0.860

Soft starters for asynchronous motors Configuration and runtime tools



Plain text display terminal

Plain text display terminal

The plain text display terminal is delivered with Altivar Soft Starter ATS480 and can be:

- Connected and mounted on the front of the soft starter
- Connected and mounted on an enclosure door using a remote-mounting accessory

This terminal is used to:

- Control, adjust, and configure the soft starter
- Display current values (motor, I/O, and machine data)
- Store and download configurations (several configuration files can be stored in the memory)
- Duplicate the configuration of one powered-up soft starter on another powered-up soft starter

Other features:

- Displaying the device via a web server and password; a display terminal is required to log in to the web server for the first time
- Two lines
- Languages (Chinese, English, French, German, Italian, Spanish)
- White backlit LCD screen
- Operating temperature range: -15...50 °C/+5...122 °F
- IP21 protection
- Removable, easy plug-in with RJ45 port

Description

The front of the display terminal comprises:

- 1 LCD backlight screen
- 2 OK button: saves the current value (ENT)
- 3 RUN button: local control of motor run command
- 4 STOP/RESET button: local control of motor stop command/clearing detected errors
- 5 ESC button: aborts a value, parameter, or menu to return to the previous selection
- 6 Home: root menu
- 7 Turn ±: navigation dial, increases or decreases the value, goes to the next or previous line

References Description	Reference	Weight kg/
Plain text display terminal	VW3A1113	0.200/ <i>0.441</i>

Presentation, references (continued)

Altivar Soft Starter ATS480

Soft starters for asynchronous motors Configuration and runtime tools



Remote-mounting kit for mounting plain text display terminal on enclosure door (front panel)



Remote-mounting kit for mounting plain text display terminal on enclosure door (rear panel)

Mounting kit for plain text display terminal

■ Remote-mounting kit for mounting on an enclosure door with IP43 degree of protection as standard

Description

The kit includes:

- Tightening tool (also sold separately under the reference ZB5AZ905)
- 1 Mounting plate
- 2 RJ45 port for the plain text display terminal
- 3 Seal
- 4 Fixing nut
- 5 RJ45 port for connecting the remote-mounting cordset

Cordsets should be ordered separately depending on the length required. Drilling a hole with a standard \emptyset 22 tool, as used for a pushbutton, allows the unit to be mounted without the need for a cut-out in the enclosure (\emptyset 22.5 mm/ \emptyset 0.89 in. drill hole).

An anti-rotation function is provided that works as follows: when the kit is locked tightly onto the panel by the nut, the gasket on the back cannot rotate.

References				
Description	Length m/ ft	IP degree of protection	Reference	Weight kg/ <i>Ib</i>
Remote-mounting kit Order with remote-mounting cordset VW3A1104R•••	-	43	VW3A1114	_
Tightening tool For remote-mounting kit	_	-	ZB5AZ905	0.016/ 0.035
Remote-mounting cordset Equipped with two RJ45 connectors	1/ 3.28	-	VW3A1104R10	0.050/ 0.110
	3/ 9.84	-	VW3A1104R30	0.150/ 0.331
	5/ 16.4	-	VW3A1104R50	0.250/ 0.551
	10/ 32.8	_	VW3A1104R100	0.500/ 1.102

Communication accessory		
Description	Reference	Weight kg/ <i>Ib</i>
Wi-Fi dongle Portable battery powered Wi-Fi access point for Wi-Fi equipment (PC, tablet, smartphone, etc.)	TCSEGWB131W	0.350/ <i>0.772</i>

Presentation, references (continued)

Altivar Soft Starter ATS480

Soft starters for asynchronous motors Configuration and runtime tools



Graphic display terminal VW3A1111



Detected fault: The red screen backlight is activated automatically



Embedded dynamic QR codes for contextual, instantaneous access to online help



Scanning the QR code from a smartphone or tablet



Instant access to online help

Graphic display terminal

This terminal can be:

- Connected and mounted on an enclosure door using a remote-mounting accessory
- Connected to a PC to exchange files via a Mini USB/USB connection (1)
- Connected to several soft starters and drives in multidrop mode (see page 25)

This terminal is used to:

- Control, adjust, and configure the soft starter
- Display current values (motor, I/O, and machine data)
- Display graphic dashboards such as the energy consumption monitoring dashboard
- Store and download configurations (several configuration files can be stored in the 16 MB memory)
- Duplicate the configuration of one powered-up soft starter on another powered-up soft starter
- Copy configurations from a PC or soft starter and duplicate them on another soft starter (the soft starters should be powered up throughout the duplication operations)

Other characteristics:

- Up to 24 languages (complete alphabets) covering the majority of countries around the world (languages can be removed, added, and updated according to user needs; please consult our website)
- Two-color backlit display (white and red); if an error is detected, the red backlight is activated automatically (function can be disabled)
- Operating temperature range: -15...50 °C/+5...122 °F
- Degree of protection: IP65
- Realtime clock with 10-year backup battery

Multipoint screen

The graphic display terminal is connected to one soft starter only. However, communication is possible between a graphic display terminal and several Altivar soft starters (ATS480) and drives (ATV340, ATV600, and ATV900) connected on the same Modbus serial fieldbus via the RJ45 port (HMI or Modbus serial). In this case, multipoint mode is automatically applied to the graphic display terminal.

A maximum of 32 soft starters or drives can be connected on the same Modbus serial fieldbus.

Apart from the Stop function linked to the STOP/RESET key, multipoint mode cannot be used to apply a reset after an error has been detected or to control the soft starter via the graphic display terminal: in multipoint mode, the Run key and the Local/Remote key are disabled.

Description

Display:

- Eight lines, 240 x 160 pixels
- Displays bar charts, gages, and trend charts
- Four function keys to facilitate navigation and provide contextual links for enabling functions
- STOP/RESET button: Local control of motor stop command/clearing detected errors
- RUN button: Local control of motor run command
- Navigation buttons:
- □ OK button: Saves the current value (ENT)
- $\hfill\Box$ Turn ±: Increases or decreases the value, goes to the next or previous line
- ESC button: Aborts a value, parameter, or menu to return to the previous selection
- □ Home: Root menu
- □ Information (i): Contextual help

References		
Description	Reference	Weight kg/ <i>Ib</i>
Graphic display terminal	VW3A1111	0.200/ <i>0.441</i>

⁽¹⁾ Graphic display terminal used as a handheld terminal only.

Soft starters for asynchronous motors Configuration and runtime tools



Remote-mounting kit for mounting graphic display terminal on enclosure door (front panel)



Remote-mounting kit for graphic display terminal (rear panel)

Accessories for graphic display terminal

 Remote-mounting kit for mounting on enclosure door with IP65/UL Type 12 degree of protection as standard

The kit includes:

- Tightening tool (also sold separately under the reference ZB5AZ905)
- 1 Cover plate to maintain IP65 protection when there is no terminal connected
- 2 Mounting plate
- 3 RJ45 port for the graphic display terminal
- 4 Seal
- 5 Fixing nut
- 6 Anti-rotation pin
- 7 RJ45 port for connecting the remote-mounting cordset (10 m/32.8 ft maximum) Cordsets should be ordered separately depending on the length required.
- 8 Grounding connector

Drilling a hole with a standard \emptyset 22 tool, as used for a pushbutton, allows the unit to be mounted without the need for a cut-out in the enclosure (\emptyset 22.5 mm/ \emptyset 0.89 in. drill hole).

References				
Description	Length m/ ft	IP rating	Reference	Weight kg/ <i>Ib</i>
Remote mounting kit Order with remote-mounting cordset VW3A1104Reee	-	65/ UL Type 12	VW3A1112	-
Tightening tool for remote mounting kit	_	-	ZB5AZ905	0.016/ <i>0.0</i> 35
Remote-mounting cordset equipped with two RJ45 connectors	1/ 3.28	-	VW3A1104R10	0.050/ <i>0.110</i>
	3/ 9.84	_	VW3A1104R30	0.150/ <i>0.331</i>
	5/ 16.4	-	VW3A1104R50	0.250/ 0.551
	10/ 32.8	-	VW3A1104R100	0.500/ 1.102
USB/Mini B USB cable for connecting the graphic display terminal	-	-	TCSXCNAMUM3P	_

for connecting the graphic display termina to a PC



ATS480

LU9GC3

VW3A8306TF03

ATV320

VW3A1111

Example of multipoint screen architecture

ATV600

Multidrop connection accessories

These accessories are used to connect a graphic display terminal to several ATS480 soft starters via a multidrop link. This multidrop connection uses the RJ45 terminal port on the front of the Altivar Soft Starter ATS480.

Connection acc	essories				
Description			Sold in lots of	Unit reference	Weight kg/ <i>Ib</i>
Modbus splitter b screw terminal blo	ox, 10 RJ45 connector ock	s, and one	-	LU9GC3	0.500/ 1.102
Modbus T-junction	rated cable	_	VW3A8306TF03	0.190/ <i>0.41</i> 9	
boxes	With 1 m/3.28 ft integra	ated cable	-	VW3A8306TF10	0.210/ <i>0.46</i> 3
Modbus line terminator	For RJ45 connector	$R = 120 \Omega$ C = 1 nf	2	VW3A8306RC	0.010/ <i>0.022</i>
Cordsets (equip	oped with two RJ45	connecto	rs)		
Used for		Length m/ ft		Reference	Weight kg/ <i>lb</i>
Serial link		0.3/ 0.98		VW3A8306R03	0.025/ <i>0.055</i>
		1/ 3.28		VW3A8306R10	0.060/ <i>0.132</i>
		3/ 9.84		VW3A8306R30	0.130/ 0.287

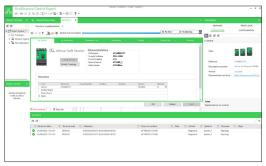
Soft starters for asynchronous motors Configuration and runtime tools

DTM

Presentation

Using FDT/DTM technology, it is possible to configure, control, and diagnose Altivar Soft Starter ATS480 directly in EcoStruxure Control Expert and SoMove software by means of the same software brick (DTM).

FDT/DTM technology standardizes the communication interface between field devices and host systems. The DTM contains a uniform structure for managing soft starter access parameters.



Altivar Soft Starter ATS480 DTM in EcoStruxure Control Expert

Specific functions of Altivar Soft Starter ATS480

- Offline or online access to soft starter data
- Configuration and management of cybersecurity features
- Access to audit log file for cybersecurity threat intelligence
- Transfer of configuration files from and to the soft starter
- Customization
- Access to soft starter parameters and communication modules
- Graphic interface to assist with configuration of the ATS480 functions
- Detected error and warning logs (with timestamping)

Advantages of the DTM library in EcoStruxure Control Expert:

- Single tool for configuration, setup, and diagnostics
- Network scan for automatic recognition of network configuration
- Ability to add/remove, copy/paste configuration files from other soft starters in the same architecture
- Single input point for all parameters shared between the ePAC (programmable controller) and the Altivar Soft Starter ATS480
- Creation of profiles for implicit communication with the ePAC as well as dedicated profiles for programs with DFBs (derived function blocks)
- Integration in the fieldbus topology
- Soft starter configuration is an integral part of the EcoStruxure Control Expert project file (STU) and the archive file (STA)

Advantages of the DTM library in SoMove:

- Altivar-oriented software environment
- Wired connection to USB-A port or the Ethernet communication port
- Standard cable (file transfer performance)
- Third-party software and downloads:
- The Altivar Soft Starter DTM library is a flexible, open, and interactive tool that can be used in a third-party FDT.
- □ DTMs can be downloaded from our website

SoMove software

Presentation

SoMove software for PC is used to configure, set up, maintain, and upgrade the firmware (see page 34) of Altivar Soft Starter ATS480.

In addition to the functions offered by the DTM, SoMove software features the conversion of ATS48 into an ATS480 configuration.

The software can be connected to Altivar Soft Starter ATS480 via:

- Modbus connection
- Ethernet Modbus TCP (1) and WiFi connection with the WiFi dongle TCSEGWB131W
- Ethernet Modbus TCP (1) connection
- CANopen (1)

For more information on SoMove setup software, please consult the <u>SoMove Setup Software</u> catalog.

(1) Requires an optional communication module.



SoMove software

Soft starters for asynchronous motors Options and accessories

Table showing possi	ble combinations of accesso	ries for ATS480	
ATS480 reference	Protective covers for power terminals	Line chokes	DNV kit
ATS480D17Y	_	VZ1L015UM17T	-
ATS480D22Y	-	VZ1L030U800T	-
ATS480D32Y	-	VZ1L040U600T	-
ATS480D38Y	-	VZ1L040U600T	-
ATS480D47Y	-	VZ1L070U350T	_
ATS480D62Y	-	VZ1L070U350T	VW3G48106
ATS480D75Y	-	VZ1L150U170T	VW3G48106
ATS480D88Y	-	VZ1L150U170T	VW3G48106
ATS480C11Y	-	VZ1L150U170T	VW3G48106
ATS480C14Y	LA9F702	VZ1L150U170T	VW3G48106
ATS480C17Y	LA9F702	VZ1L250U100T	VW3G48106
ATS480C21Y	LA9F703	VZ1L250U100T	VW3G48107
ATS480C25Y	LA9F703	VZ1L250U100T	VW3G48107
ATS480C32Y	LA9F703	VZ1L325U075T	VW3G48107
ATS480C41Y	LA9F704	VZ1L530U045T	VW3G48108
ATS480C48Y	LA9F704	VZ1L530U045T	VW3G48108
ATS480C59Y	LA9F704	VZ1LM10U024T	VW3G48108
ATS480C66Y	LA9F704	VZ1LM10U024T	VW3G48108
ATS480C79Y	-	VZ1LM10U024T	VW3G48109
ATS480M10Y	-	VZ1LM10U024T	VW3G48109
ATS480M12Y	_	VZ1LM14U016T	VW3G48109

Reference	
VW3A3720	
VW3A3608	
VW3A3618	
VW3A3628	
VW3A3647	
VW3A3607	
	VW3A3720 VW3A3608 VW3A3618 VW3A3628 VW3A3647

Description, function, references

Altivar Soft Starter ATS480

Soft starters for asynchronous motors Communication buses and networks



Altivar Soft Starter ATS480 ports and slots

Description

The Altivar Soft Starter ATS480 range has been designed to simplify connections to communication buses and networks by means of the following:

- 1 Integrated RJ45 communication port for HMI on the front
- 2 Integrated RJ45 communication port for Modbus fieldbus
- 3 Slot available for an additional communication module

Functions

Altivar Soft Starter ATS480 functions can be accessed via the communication buses and networks:

- Control
- Monitoring
- Adjustment
- Configuration

The command may come from different sources:

- Digital input or analog I/O terminals
- Communication bus or network
- Remote/local display terminals

As one of the advanced functions, ATS480 control sources can be managed and switched according to the application requirements.

The communication periodic I/O data assignment can be selected using the network configuration software.

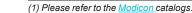
The Altivar Soft Starter ATS480 can be controlled according to two communication profiles:

- "Standard" communication profile used on Altivar Soft Starter ATS480
- "Compatibility" communication profile used on ATS48 connected through Modbus serial

Communication is monitored according to criteria specific to each protocol. Regardless of protocol type, the response of the soft starter to a detected communication interruption can be configured as follows:

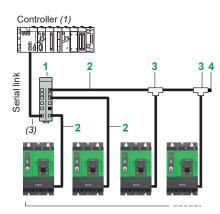
- Freewheel stop, stop on ramp, fast stop, or braked stop
- Maintain the last command received
- Ignore the detected error

Modbus serial link Connection accessories Description Weight Item Length Reference m/ kg/ ft Ιb Modbus splitter box LU9GC3 0.500/ 10 RJ45 connectors and one screw terminal block 1.102 Cordsets for modbus serial link 0.3/ VW3A8306R03 0.025/ equipped with two RJ45 connectors 0.98 0.055 VW3A8306R10 0.060/ 1/ 3.28 0.132 VW3A8306R30 0.130/ 3/ 9.84 0.287 VW3A8306TF03 0.190/ Modbus T-iunction boxes 0.3/(with integrated cable) 0.98 0.419 VW3A8306TF10 0.210/ 1/ 3.28 0.463 Modbus line terminator R = 120 Ω VW3A8306RC 0.020/ For RJ45 connector (2) 0.044 VW3A8306R 0.020/ $R = 150 \Omega$ 0.044



(2) Sold in lots of two.

(3) Cable depends on the controller.



Altivar Soft Starter ATS480

Example of serial link architecture

Soft starters for asynchronous motors Options: communication modules



Communication module slot

Modicon M580 (1) SoMove software Web browse

Altivar Soft Starter ATS480 + VW3A3720 module

Example of connection on an EtherNet/IP network

Modbus TCP and EtherNet/IP networks

Presentation

Description

This communication module offers standard services regularly used in industrial networks:

- EtherNet IP adapter including standard CIP objects (communication adapter objects), compliant with ODVA specification
- The RSTP connection allows ring topology to help ensure continuity of service.
- Dual port allows daisy chain connection to simplify cabling and network infrastructure (no need to use a switch).
- Modbus TCP message handling is based on the Modbus protocol and is used to exchange process data with other network devices (e.g. a PLC). It provides Altivar Soft Starter ATS480 with access to the Modbus protocol and to the high performance of the Ethernet network, which is the communication standard for numerous devices.
- SNMP (Simple Network Management Protocol) offers standard diagnostics services for network management tools.
- The FDR (fast device replacement) service allows automatic reconfiguration of a new device installed to replace an existing device.
- Device integrity is reinforced by disabling some unused services.
- Setup and adjustment tools (SoMove, EcoStruxure Control Expert with DTM) can be connected locally or remotely.
- The embedded web server is used to display operating data and dashboards as well as to configure and perform system elements diagnostics from any web

These numerous services offered by Altivar Soft Starter ATS480 simplify integration into Schneider Electric Automation systems.

Length Reference

Weight

		m/ ft		kg/ <i>Ib</i>
Communication module (2)				
EthernNet/IP and Modbus TCP dual port module For connection to the Modbus TCP or EtherNet/IP network Ports: Two RJ45 connectors 10/100 Mbps, half duplex and full duplex Embedded web server Requires cordset 490NTW000••/••U or 490NTC••	1	_	VW3A3720	0.020/ 0.044
ConneXium cordsets (3)				
Straight shielded twisted pair cables equipped with two RJ45 connectors conforming to EIA/TIA-568 category 5 and IEC 11801/EN 50173-1, class D	2	2/ 6.56	490NTW00002	_
		5/ 16	490NTW00005	_
		12/ 39	490NTW00012	-
Crossover shielded twisted pair cables equipped with two RJ45 connectors	3	5/ 16	490NTC00005	_
conforming to EIA/TIA-568 category 5 and IEC 11801/EN 50173-1, class D		15/ 49	490NTC00015	_
Straight shielded twisted pair cables equipped with two RJ45 connectors conforming to UL and CSA 22.1	2	2/ 6.56	490NTW00002U	_
		5/ 16	490NTW00005U	
		12/	490NTW00012U	_

- (1) Please consult the <u>PLC, PAC and Dedicated Controllers</u> page on our website. (2) Minimum version compatible with Altivar Soft Starter ATS480: V2.1
- (3) Also exist in 40 and 80 m/131 and 262 ft lengths. For other ConneXium connection accessories, please refer to the Modicon Switch catalog.

39

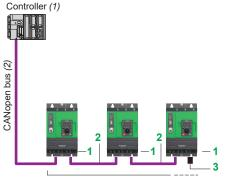
Soft starters for asynchronous motors Options: communication modules



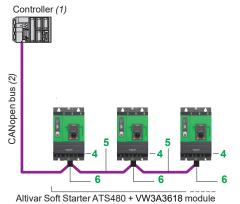
VW3A3608



VW3A3618



Altivar Soft Starter ATS480 + VW3A3608 module Optimized solution for daisy chain connection to the CANopen bus



Example of connection to the CANopen bus via SUB-D connector

CANopen bus				
Description	Item	Length m/ ft	Reference	Weight kg/ <i>Ib</i>
Communication module				
CANopen daisy chain module Ports: Two RJ45 connectors	1	-	VW3A3608	-

Connection to RJ45 connector (optimized solution for daisy of		onnection	on CANonen hus)	
CANopen cordsets equipped with two RJ45 connectors	2	0.3/ 0.98	VW3CANCARR03	0.050/ 0.110
		1/ 3.28	VW3CANCARR1	0.500/ 1.102
CANopen line terminator for RJ45 connector	3	-	TCSCAR013M120	-
Communication module				
CANopen SUB-D module	4	-	VW3A3618	_

Communication module				
CANopen SUB-D module Ports: One 9-way male SUB-D connector	4	-	VW3A3618	_

Connection to SUB-D connecto	r			
CANopen cables (2) (3) Standard cable, (€ mark	5	50/ 164	TSXCANCA50	4.930/ 10.869
Low smoke zero halogen Flame-retardant (IEC 60332-1)		100/ 328	TSXCANCA100	8.800/ 19.401
		300/ 984	TSXCANCA300	24.560/ <i>54.145</i>
CANopen cables (2) (3) UL certification, C€ mark Flame-retardant (IEC 60332-2)	5	50/ 164	TSXCANCB50	3.580/ 7.893
		100/ 328	TSXCANCB100	7.840/ 17.284
		300/ 984	TSXCANCB300	21.870/ 48.215
CANopen cables (2) (3) Cable for harsh environments or	5	50/ 164	TSXCANCD50	3.510/ 7.738
mobile installations, CE mark Low smoke zero halogen Flame-retardant (IEC 60332-1)		100/ 328	TSXCANCD100	7.770/ 17.130
		300/ 984	TSXCANCD300	7.770/ 17.130
IP20 straight CANopen connector (4) 9-way female SUB-D connector with	6	-	TSXCANKCDF180T	0.049/ 0.108

- (1) Please consult the PLC, PAC and Dedicated Controllers page on our website.
- (2) Cable depends on the controller, please refer to the <u>CANopen for machines</u> catalog.
- (3) Standard environment:

CAN-GND

- No particular environmental constraints
- Operating temperature between 5 and 60 °C/41 and 140 °F
- Fixed installation
- Harsh environment:
- Resistance to hydrocarbons, industrial oils, detergents, solder splashes
- Relative humidity up to 100%

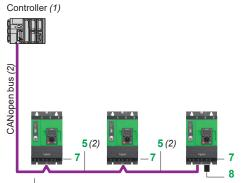
line terminator that can be deactivated For connecting CAN-H, CAN-L,

- Saline atmosphere
- Operating temperature between -10 and +70 °C/+14 and 158 °F
- Significant temperature variations
- (4) Only straight connectors are compatible with Altivar Soft Starter ATS480.

Soft starters for asynchronous motors Options: communication modules



VW3A3628



Altivar Soft Starter ATS480 + VW3A3628 module Example of connection to the CANopen bus with a screw terminal block



VW3A3647



VW3A3607

CANopen bus (continued)				
Description	Item	Length m/ ft	Reference	Weight kg/ <i>Ib</i>
Communication module				
CANopen module Port: One 5-way screw terminal block	7	-	VW3A3628	-
Other connexion accessories and	d cords	ets		
CANopen IP20 cordsets equipped with two 9-way female SUB-D connectors Standard cable, C€ mark. Low smoke zero halogen Flame-retardant (IEC 60332-1)	-	0.3/ 0.98	TSXCANCADD03	0.091/ <i>0.201</i>
		1/ 3.28	TSXCANCADD1	0.143/ <i>0.315</i>
		3/ 9.84	TSXCANCBDD3	0.268/ 0.591
		5/ 16.40	TSXCANCBDD5	0.400/ <i>0.882</i>
P20 CANopen tap junction boxes equipped with: ■ Four 9-way male SUB-D connectors + screw terminal block for trunk cable tap link ■ Line terminator	_	-	TSXCANTDM4	0.196/ <i>0.432</i>
IP20 CANopen tap junction boxes equipped with: ■ Two screw terminal blocks for trunk cable tap link ■ Two RJ45 connectors for connecting soft starters ■ One RJ45 connector for connecting a P	_ C	-	VW3CANTAP2	0.480/ 1.058
CANopen line terminator for screw terminal connector (3)	8	-	TCSCAR01NM120	_

PROFINET network		
Description	Reference	Weight kg/ <i>Ib</i>
Communication module		
PROFINET module equipped with two RJ45 connectors	VW3A3647 ▲	0.290/ 0.639

PROFIBUS DP V1 bus (4)		
Description	Reference	Weight kg/ <i>Ib</i>
Communication module		
PROFIBUS DP V1 module Port: One 9-way female SUB-D connector Conforming to PROFIBUS DP V1 Offers several message handling modes based on DP V1	VW3A3607	0.140/ 0.309

SUB-D connection	
IP20 straight connectors (5)	LU9AD7
for Profibus module	

⁽¹⁾ Please refer to the Modicon catalogs.

▲ Available Q2 2022

⁽²⁾ Refer to the connection to SUB-D connector cable selection table on the previous page.

⁽³⁾ Sold in lots of two.
(4) Minimum version compatible with Altivar Soft Starters ATS480: V1.16.
(5) Only straight connectors are compatible with Altivar Soft Starters ATS480.

Presentation, references

Altivar Soft Starter ATS480

Soft starters for asynchronous motors Options: Line chokes



VZ1L150U170T

Line chokes


The use of line chokes is recommended in particular when installing several soft starters on the same line supply to limit low frequency interference that may affect low level loads.

The inductance values are defined for a voltage drop between 3% and 5% of the nominal line voltage.

Install the line choke between the line contactor and the soft starter.

References					
Corresponding soft starter	Line choke	Line choke			Weight
	Inductance value mH	Nominal current	Degree of protection	_	kg/
ATS480D17Y	1.7	15	IP20	VZ1L015UM17T	2.100/ <i>4.630</i>
ATS480D22Y	0.8	30	IP20	VZ1L030U800T	4.100/ 9.039
ATS480D32YD38Y	0.6	40	IP20	VZ1L040U600T	5.100/ <i>11.2</i>
ATS480D47YD62Y	0.35	70	IP20	VZ1L070U350T	8.000/ <i>17.6</i>
ATS480D75YC14Y	0.17	150	IP00	VZ1L150U170T	14.9/ 32.8
ATS480C17YC25Y	0.1	250	IP00	VZ1L250U100T	24.3/ 53.5
ATS480C32Y	0.075	325	IP00	VZ1L325U075T	28.9/ 63.7
ATS480C41YC48Y	0.045	530	IP00	VZ1L530U045T	37.0/ 81.5
ATS480C59YM10Y	0.024	1025	IP00	VZ1LM10U024T	66.0/ 145.5
ATS480M12Y	0.016	1435	IP00	VZ1LM14U016T	80.0/ 176.3

Soft starters for asynchronous motors Options: DNV kits, protective covers



VW3G48106

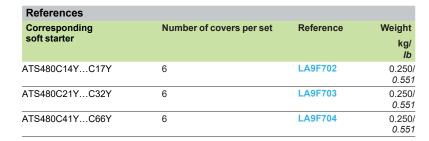
DNV kits

Altivar Soft Starter ATS480 is an open component, which has to be installed in a cabinet. To comply with marine vibration requirements, it is recommended that the complete cabinet (the system) in which the soft starter is installed is taken into account. Following dampers are optional and could be used only if the soft starter itself has to comply with marine vibration requirements.

References		
Corresponding	Reference	Weight
soft starter		kg/ <i>lb</i>
ATS480D62YC17Y	VW3G48106	0.600/ 1.323
ATS480C21YC32Y	VW3G48107	0.680/ 1.499
ATS480C41YC66Y	VW3G48108	3.400/ 7.496
ATS480C79YM12Y	VW3G48109	4.400/ 9.700

Protective covers for power terminals

The protective covers are intended to be mounted on 140 to 660 A units that have unprotected power terminals. The protective covers are to be used with eyelet connections.






LA9F703

Soft starters for asynchronous motors Firmware update



Firmware update through Modbus TCP/Ethernet/IP or Modbus serial using SoMove



Firmware upload of several ATS480 at the same time through Modbus TCP/Ethernet/IP or Modbus serial using Ecostruxure Automation Device Maintenance

Firmware update using SoMove or EcoStruxure Automation Device Maintenance

Presentation

The firmware of the Altivar Soft Starter ATS480 offer can be updated.

This includes:

- The firmware of the ATS480 product
- The texts and languages of the display terminals
- The firmware of the display terminals (1)
- The firmware of communication modules (1)

The firmware and languages are available from the Altivar Soft Starter ATS480 page on our website. Using Schneider Electric Software Update tool, notifications are automatically sent when new updates are available.

Firmware update process

Different ways are proposed to update the firmware:

- Single product firmware update using SoMove software (2)
- Multiple product firmware update using EcoStruxure Automation Device Maintenance (3)

The update process comprises two steps:

- The first step is to transfer the firmware to the product, which can be performed when the motor is either running or stopped. The control section of the ATS480 must be powered on. The package of product firmware and keypad languages can be uploaded in one operation via the Modbus serial port, the Ethernet port of the VW3A3720 communication module, or the PROFINET port of the VW3A3647 communication module. The Modbus TCP/EtherNet/IP communication module firmware is uploaded in a separate package.
- The second step is to apply the uploaded firmware in the products: the control section must be powered on and this operation can only be performed with the motor stopped. The firmware can be applied from EcoStruxure Automation Device Maintenance, SoMove, or the display terminal.

This two-step process avoids the risk of a potential loss of usability of the product in case of wrong operations during the firmware update process, while reducing the amount of time that the motor is stopped.

Cybersecurity-related features in the firmware update:

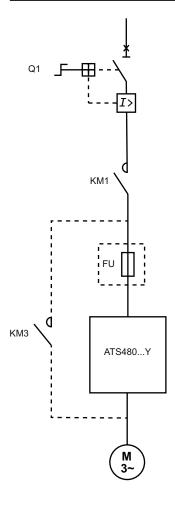
- The firmware is delivered with a digital certificate that is generated by a cryptographic key.
- The ATS480 checks the authenticity of the firmware before applying it. The authenticity of the firmware is also checked at each power-up.
- The firmware can only be updated and applied by a registered user with a valid user account and associated rights.
- Firmware update operations are recorded as events in the security related reports.

Connection accessories			
Description	Length m/ ft	Reference	Weight kg/ <i>lb</i>
High-speed USB-A/RJ45 flashing cordset	2.5/ 8.20	VW3A8127	-
Connection cable USB/RJ45 For connection between PC and soft starter	2.5/ 8.20	TCSMCNAM3M002P	_
RJ45 female/female adapter For connection to plain text display terminal	-	VW3A1105	0.010/ 0.022

- (1) Contact Schneider Electric Services to update the firmware of the PROFINET or PROFIBUS DP communication module, or the plain text display terminal.
- (2) Refer to page 26.
- (3) Download EcoStruxure Automation Device Maintenance from its dedicated page on our website.

Available Q1 2022

Soft starters for asynchronous motors Type of coordination, variants on the wiring diagram



Presentation

Type of coordination

The EN/IEC 60947-4-1 standard makes a distinction between two different types of coordination, which are designated coordination type 1 and coordination type 2:

- Type 1 coordination requires that, under short-circuit conditions, the contactor or soft starter shall cause no danger to persons or the installation and may not be suitable for further service without repair and replacement of parts.
- Type 2 coordination requires that, under short-circuit conditions, the contactor or soft starter shall cause no danger to persons or the installation and shall be suitable for further use. The risk of contact welding is recognized, in which case the manufacturer shall indicate the measures to be taken as regards the maintenance of the equipment.
- For type 2 coordination (according to IEC 60947-4-1 and IEC 60947-4-2), install fast-acting fuses in series with the soft starter to ensure that the ATS480 will be protected in the event of a short circuit. After a short circuit, fast-acting fuses must be replaced, and the contactor must be checked.

Note: Use of a short-circuit protection device (SCPD) that does not comply with the manufacturer's specification can invalidate the coordination.

Bypass

The bypass contactor is optional as the ATS480 is able to power the motor during starting, running at fixed speed, and stopping without any loss of performance. When used, the bypass contactor is controlled based on relay R2. The assignment of relay R2 cannot be modified.

When bypassed, an ATS480 with a lower current rating could be used (please refer to page 18) or the ATS480 can operate at a maximum ambient temperature of 50 °C without derating.

Line contactor

The line contactor on ATS480 is optional.

When used, the line contactor is controlled by relay R1. There are two possibilities influencing the wiring diagram:

- R1 assigned to "Operating State Fault":
- The line contactor is controlled by Power ON and Power OFF push buttons and relay R1. Relay R1 is activated when the soft starter is powered up (minimum CL1/CL2 control) and is deactivated when an error is detected and the motor switches to freewheel mode.
- R1 assigned to "Line Contactor":
- The line contactor is controlled by relay R1 on the basis of the ATS480 RUN and STOP commands. Relay R1 is activated by a RUN command (or a preheating command). It is deactivated at the end of braking or deceleration, or when the motor switches to freewheel mode after a STOP command. It is also deactivated when an error is detected: the motor switches to freewheel mode at this point.

Thermal monitoring

The Altivar Soft Starter ATS480 will help to protect the motor and the cables against overloads. If this monitoring function is disabled, external thermal monitoring must be provided.

Combinations for customer Altivar Soft Starter ATS480 assembly

Motor power	Combination	ATS480		Circuit breaker (1)	Line contactor (2)	Bypass contactor (2)
κW	lq (kA)	Class 10 Normal duty	Class 20 Heavy duty	Q1 reference	KM1 reference	KM3 reference
3	50	_	ATS480D17Y	GV2L20	LC1D18●●	LC1D18●●
1	50	ATS480D17Y	ATS480D22Y	GV2L20	LC1D18●●	LC1D18●●
5.5	50	ATS480D22Y	ATS480D32Y	GV2L22	LC1D25●●	LC1D25●●
7.5	50	ATS480D32Y	ATS480D38Y	GV2L32	LC1D32●●	LC1D32●●
9	50	ATS480D38Y	ATS480D47Y	GV3L40	LC1D38●●	LC1D38●●
11	50	ATS480D47Y	ATS480D62Y	GV3L65	LC1D50A●●	LC1D50A●●
15	50	ATS480D62Y	ATS480D75Y	GV3L65	LC1D65A●●	LC1D65A●●
18.5	50	ATS480D75Y	ATS480D88Y	GV4L80B	LC1D80●●	LC1D80●●
22	50	ATS480D88Y	ATS480C11Y	GV4L115B	LC1D115••	LC1D115••
30	50	ATS480C11Y	ATS480C14Y	GV4L115B	LC1D115••	LC1D115••
37	50	ATS480C14Y	ATS480C17Y	NSX160F MA	LC1D150●●	LC1D150●●
15	50	ATS480C17Y	ATS480C21Y	NSX250F MA	LC1G185••••	LC1G185•••
55	50	ATS480C21Y	ATS480C25Y	NSX250F MA	LC1G225••••	LC1G225••••
75	50	ATS480C25Y	ATS480C32Y	NSX400N MicroLogic 1.3 M	LC1G265••••	LC1G265••••
90	50	ATS480C32Y	ATS480C41Y	NSX400N MicroLogic 1.3 M	LC1G330••••	LC1G330••••
110	70	ATS480C41Y	ATS480C48Y	NSX630N MicroLogic 1.3 M	LC1G400•••	LC1G400•••
132	70	ATS480C48Y	ATS480C59Y	NSX630N MicroLogic 1.3 M	LC1G500••••	LC1G500•••
160	70	ATS480C59Y	ATS480C66Y	NS630bN MicroLogic 5.0 LR Off	LC1G630••••	LC1G630•••
200	70	ATS480C66Y	ATS480C79Y	NS800N MicroLogic 5.0 LR Off	LC1G630••••	LC1G630•••
220	70	ATS480C79Y	ATS480M10Y	NS800N MicroLogic 5.0 LR Off	LC1G800•••	LC1G800•••
250	70	ATS480M10Y	ATS480M12Y	NS1000N MicroLogic 5.0 LR Off	LC1F1000●●	LC1F1000●●
355	42	ATS480M12Y	_	NS1250N MicroLogic 5.0 LR Off	LC1F2600●●	LC1F2600●●

230 V	power sup	ply, ATS480	connected ins	side delta		
Motor power	Combination	ATS480		Circuit breaker (1)	Line contactor (2)	Bypass contactor (2)
kW	Iq (kA)	Class 10 Normal duty	Class 20 Heavy duty	Q1 reference	KM1 reference	KM3 reference
5.5	50	_	ATS480D17Y	GV2L22	LC1D25●●	LC1D25●●
7.5	50	ATS480D17Y	ATS480D22Y	GV2L32	LC1D32●●	LC1D32●●
9	50	ATS480D22Y	ATS480D32Y	GV3L40	LC1D38●●	LC1D38●●
15	50	ATS480D32Y	ATS480D38Y	GV3L65	LC1D65A●●	LC1D65A●●
18.5	50	ATS480D38Y	ATS480D47Y	GV4L80B	LC1D80●●	LC1D80●●
22	50	ATS480D47Y	ATS480D62Y	GV4L115B	LC1D115●●	LC1D115●●
30	50	ATS480D62Y	ATS480D75Y	GV4L115B	LC1D115••	LC1D115●●
37	50	ATS480D75Y	ATS480D88Y	NSX160F MA	LC1D150●●	LC1D150●●
45	50	ATS480D88Y	ATS480C11Y	NSX250F MA	LC1G185●●●	LC1G185••••
55	50	ATS480C11Y	ATS480C14Y	NSX250F MA	LC1G225●●●	LC1G225••••
75	50	ATS480C14Y	ATS480C17Y	NSX400N MicroLogic 1.3 M	LC1G265●●●	LC1G265••••
90	50	ATS480C17Y	ATS480C21Y	NSX400N MicroLogic 1.3 M	LC1G330●●●	LC1G330••••
110	70	ATS480C21Y	ATS480C25Y	NSX630N MicroLogic 1.3 M	LC1G400●●●	LC1G400•••
132	70	ATS480C25Y	ATS480C32Y	NSX630N MicroLogic 1.3 M	LC1G500●●●	LC1G500•••
160	70	ATS480C32Y	ATS480C41Y	NS630bN MicroLogic 5.0 LR Off	LC1G630•••	LC1G630•••
220	70	ATS480C41Y	ATS480C48Y	NS800N MicroLogic 5.0 LR Off	LC1G800●●●	LC1G800•••
250	70	ATS480C48Y	ATS480C59Y	NS1000N MicroLogic 5.0 LR Off	LC1F1000●●	LC1F1000●●
355	42	ATS480C79Y	ATS480M10Y	NS1250N MicroLogic 5.0 LR Off	LC1F2600●●	LC1F2600●●

⁽¹⁾ Set Irm current of the circuit breaker (when available) to a minimum of six times the current rating of the soft starter. (2) Replace with the appropriate control circuit voltage code (refer to page 44).

Combinations for customer Altivar Soft Starter ATS480

Motor power	Combination	ATS480		Circuit breaker (1)	Line contactor (2)	Bypass contactor (2)
kW	lq (kA)	Class 10 Normal duty	Class 20 Heavy duty	Q1 reference	KM1 reference	KM3 reference
5.5	50	_	ATS480D17Y	GV2L20	LC1D18●●	LC1D18●●
7.5	50	ATS480D17Y	ATS480D22Y	GV2L20	LC1D18●●	LC1D18●●
11	50	ATS480D22Y	ATS480D32Y	GV2L22	LC1D25●●	LC1D25●●
15	50	ATS480D32Y	ATS480D38Y	GV2L32	LC1D32●●	LC1D32●●
18.5	50	ATS480D38Y	ATS480D47Y	GV3L40	LC1D38●●	LC1D38●●
22	50	ATS480D47Y	ATS480D62Y	GV3L65	LC1D50A●●	LC1D50A●●
30	50	ATS480D62Y	ATS480D75Y	GV3L65	LC1D65A●●	LC1D65A●●
37	50	ATS480D75Y	ATS480D88Y	GV4L80N	LC1D80●●	LC1D80●●
45	50	ATS480D88Y	ATS480C11Y	NSX100N MA	LC1D115●●	LC1D115●●
55	50	ATS480C11Y	ATS480C14Y	NSX160N MA	LC1D115●●	LC1D115●●
75	50	ATS480C14Y	ATS480C17Y	NSX160N MA	LC1D150●●	LC1D150●●
90	50	ATS480C17Y	ATS480C21Y	NSX250N MA	LC1G185••••	LC1G185••••
110	50	ATS480C21Y	ATS480C25Y	NSX250N MA	LC1G225••••	LC1G225●●●
132	50	ATS480C25Y	ATS480C32Y	NSX400N MicroLogic 1.3 M	LC1G265•••	LC1G265●●●
160	50	ATS480C32Y	ATS480C41Y	NSX400N MicroLogic 1.3 M	LC1G330••••	LC1G330••••
220	70	ATS480C41Y	ATS480C48Y	NSX630H MicroLogic 1.3 M	LC1G500••••	LC1G500•••
250	70	ATS480C48Y	ATS480C59Y	NSX630H MicroLogic 1.3 M	LC1G500●●●	LC1G500●●●
315	70	ATS480C59Y	ATS480C66Y	NS630bH MicroLogic 5.0 LR Off	LC1G630•••	LC1G630•••
355	70	ATS480C66Y	ATS480C79Y	NS800H MicroLogic 5.0 LR Off	LC1G630•••	LC1G630•••
400	70	ATS480C79Y	ATS480M10Y	NS800H MicroLogic 5.0 LR Off	LC1G800•••	LC1G800●●●
500	70	ATS480M10Y	ATS480M12Y	NS1000H MicroLogic 5.0 LR Off	LC1F1000●●	LC1F1000●●
630	42	ATS480M12Y	_	NS1250H MicroLogic 5.0 LR Off	LC1F2600●●	LC1F2600●●

			A1 5460 COIIII	ected inside delta		
Motor power	Combination	ATS480		Circuit breaker (1)	Line contactor (2)	Bypass contactor (2)
kW	lq (kA)	Class 10 Normal duty	Class 20 Heavy duty	Q1 reference	KM1 reference	KM3 reference
11	50	_	ATS480D17Y	GV2L22	LC1D25●●	LC1D25●●
15	50	ATS480D17Y	ATS480D22Y	GV2L32	LC1D32●●	LC1D32●●
18.5	50	ATS480D22Y	ATS480D32Y	GV3L40	LC1D38●●	LC1D38●●
22	50	ATS480D32Y	ATS480D38Y	GV3L65	LC1D50A●●	LC1D50A●●
30	50	ATS480D38Y	ATS480D47Y	GV3L65	LC1D65A●●	LC1D65A●●
45	50	ATS480D47Y	ATS480D62Y	NSX100N MA	LC1D115●●	LC1D115●●
55	50	ATS480D62Y	ATS480D75Y	NSX160N MA	LC1D115●●	LC1D115●●
55	50	ATS480D75Y	ATS480D88Y	NSX160N MA	LC1D115●●	LC1D115●●
75	50	ATS480D88Y	ATS480C11Y	NSX160N MA	LC1D150●●	LC1D150●●
90	50	ATS480C11Y	ATS480C14Y	NSX250N MA	LC1G185••••	LC1G185••••
110	50	ATS480C14Y	ATS480C17Y	NSX250N MA	LC1G225••••	LC1G225••••
132	50	ATS480C17Y	ATS480C21Y	NSX400N MicroLogic 1.3 M	LC1G265••••	LC1G265••••
160	50	ATS480C21Y	ATS480C25Y	NSX400N MicroLogic 1.3 M	LC1G330••••	LC1G330••••
220	70	ATS480C25Y	ATS480C32Y	NSX630H MicroLogic 1.3 M	LC1G500•••	LC1G500•••
250	70	ATS480C32Y	ATS480C41Y	NSX630H MicroLogic 1.3 M	LC1G500•••	LC1G500•••
315	70	ATS480C41Y	ATS480C48Y	NS630bH MicroLogic 5.0 LR Off	LC1G630••••	LC1G630•••
355	70	ATS480C48Y	ATS480C59Y	NS800H MicroLogic 5.0 LR Off	LC1G630•••	LC1G630•••
400	70	ATS480C59Y	ATS480C66Y	NS800H MicroLogic 5.0 LR Off	LC1G800●●●	LC1G800•••
500	70	ATS480C66Y	ATS480C79Y	NS1000H MicroLogic 5.0 LR Off	LC1F1000●●	LC1F1000●●
630	42	ATS480C79Y	ATS480M10Y	NS1250H MicroLogic 5.0 LR Off	LC1F2600●●	LC1F2600●●

⁽¹⁾ Set Irm current of the circuit breaker (when available) to a minimum of six times the current rating of the soft starter. (2) Replace with the appropriate control circuit voltage code (refer to page 44).

Combinations for customer Altivar Soft Starter ATS480 assembly (continued)

Motor power	Combination	ATS480		Circuit breaker (1)	Line contactor (2)	Bypass contactor (2)	
kW	lq (kA)	Class 10 Normal duty	Class 20 Heavy duty	Q1 reference	KM1 reference	KM3 reference	
5.5	50	_	ATS480D17Y	GV4L25N	LC1D12●●	LC1D12●●	
7.5	50	ATS480D17Y	ATS480D22Y	GV4L25N	LC1D18●●	LC1D18●●	
11	50	ATS480D22Y	ATS480D32Y	GV4L25N	LC1D25●●	LC1D25●●	
15	50	ATS480D32Y	ATS480D38Y	GV4L50N	LC1D40A●●	LC1D40A●●	
18.5	50	ATS480D38Y	ATS480D47Y	GV4L50N	LC1D40A●●	LC1D40A●●	
22	50	ATS480D47Y	ATS480D62Y	GV4L50N	LC1D40A●●	LC1D40A●●	
30	50	ATS480D62Y	ATS480D75Y	GV4L80N	LC1D65A●●	LC1D65A●●	
37	50	ATS480D75Y	ATS480D88Y	GV4L80N	LC1D65A●●	LC1D65A●●	
45	50	ATS480D88Y	ATS480C11Y	GV4L80N	LC1D80●●	LC1D80●●	
55	50	ATS480C11Y	ATS480C14Y	GV4L115N	LC1D115••	LC1D115••	
75	50	ATS480C14Y	ATS480C17Y	NSX160N MA	LC1D150●●	LC1D150●●	
90	50	ATS480C17Y	ATS480C21Y	NSX250N MA	LC1G150••••	LC1G150••••	
110	50	ATS480C21Y	ATS480C25Y	NSX250N MA	LC1G185••••	LC1G185•••	
132	50	ATS480C25Y	ATS480C32Y	NSX250N MA	LC1G225••••	LC1G225••••	
160	50	ATS480C32Y	ATS480C41Y	NSX400H MicroLogic 1.3 M	LC1G265••••	LC1G265•••	
220	70	ATS480C41Y	ATS480C48Y	NSX630S MicroLogic1.3 M	LC1G400•••	LC1G400•••	
250	70	ATS480C48Y	ATS480C59Y	NSX630S MicroLogic 1.3 M	LC1G400•••	LC1G400•••	
355	70	ATS480C59Y	ATS480C66Y	NS630bL MicroLogic 5.0 LR Off	LC1G630••••	LC1G630••••	
100	70	ATS480C66Y	ATS480C79Y	NS630bL MicroLogic 5.0 LR Off	LC1G630••••	LC1G630•••	
500	70	ATS480C79Y	ATS480M10Y	NS800L MicroLogic 5.0 LR Off	LC1G800•••	LC1G800•••	
30	70	ATS480M10Y	ATS480M12Y	NS1000L MicroLogic 5.0 LR Off	LC1F1000●●	LC1F1000●●	
710	42	ATS480M12Y	_	NS1250H MicroLogic 5.0 LR Off	LC1F2600●●	LC1F2600●●	

500 V	power sup	ply, ATS480	connected in-	line		
Motor power	Combination	ATS480		Circuit breaker (1)	Line contactor (2)	Bypass contactor (2)
kW	Iq (kA)	Class 10 Normal duty	Class 20 Heavy duty	Q1 reference	KM1 reference	KM3 reference
7.5	50	_	ATS480D17Y	NSX100H MA	LC1D40A●●	LC1D40A●●
9	50	ATS480D17Y	ATS480D22Y	NSX100H MA	LC1D40A●●	LC1D40A●●
11	50	ATS480D22Y	ATS480D32Y	NSX100H MA	LC1D40A●●	LC1D40A●●
18.5	50	ATS480D32Y	ATS480D38Y	NSX100H MA	LC1D40A●●	LC1D40A●●
22	50	ATS480D38Y	ATS480D47Y	NSX100H MA	LC1D50A●●	LC1D50A●●
30	50	ATS480D47Y	ATS480D62Y	NSX100H MA	LC1D50A●●	LC1D50A●●
37	50	ATS480D62Y	ATS480D75Y	NSX100H MA	LC1D65A●●	LC1D65A●●
45	50	ATS480D75Y	ATS480D88Y	NSX100H MA	LC1D80●●	LC1D80●●
55	50	ATS480D88Y	ATS480C11Y	NSX100H MA	LC1D80●●	LC1D80●●
75	50	ATS480C11Y	ATS480C14Y	NSX160H MA	LC1D150●●	LC1D150●●
90	50	ATS480C14Y	ATS480C17Y	NSX160H MA	LC1D150●●	LC1D150●●
110	50	ATS480C17Y	ATS480C21Y	NSX250H MA	LC1G185••••	LC1G185••••
132	50	ATS480C21Y	ATS480C25Y	NSX250H MA	LC1G225••••	LC1G225••••
160	50	ATS480C25Y	ATS480C32Y	NSX400H MicroLogic 1.3 M	LC1G265●●●	LC1G265••••
220	50	ATS480C32Y	ATS480C41Y	NSX630H MicroLogic 1.3 M	LC1G400●●●	LC1G400••••
250	70	ATS480C41Y	ATS480C48Y	NSX630L MicroLogic 1.3 M	LC1G400•••	LC1G400••••
315	70	ATS480C48Y	ATS480C59Y	NSX630L MicroLogic 1.3 M	LC1G500●●●	LC1G500••••
400	70	ATS480C59Y	ATS480C66Y	NS630bL MicroLogic 5.0 LR Off	LC1G800●●●	LC1G800••••
450	70	ATS480C66Y	ATS480C79Y	NS800L MicroLogic 5.0 LR Off	LC1G800●●●	LC1G800••••
500	42	ATS480C79Y	ATS480M10Y	NS800L MicroLogic 5.0 LR Off	LC1F2600●●	LC1F2600●●
630	42	ATS480M10Y	ATS480M12Y	NS1000L MicroLogic 5.0 LR Off	LC1F2600●●	LC1F2600●●
800	42	ATS480M12Y	_	NS1250H MicroLogic 5.0 LR Off	LC1F2600●●	LC1F2600●●

⁽¹⁾ Set Irm current of the circuit breaker (when available) to a minimum of six times the current rating of the soft starter.

⁽²⁾ Replace with the appropriate control circuit voltage code (refer to page 44).

Combinations for customer Altivar Soft Starter ATS480

Motor power	Combination	ATS480		Circuit breaker (1)	Line contactor (2)	Bypass contactor (2)
kW	Iq (kA)	Class 10 Normal duty	Class 20 Heavy duty	Q1 reference	KM1 reference	KM3 reference
11	50	_	ATS480D17Y	NSX100HB1 MA	LC1D40A●●	LC1D40A●●
15	50	ATS480D17Y	ATS480D22Y	NSX100HB1 MA	LC1D40A●●	LC1D40A●●
18.5	50	ATS480D22Y	ATS480D32Y	NSX100HB1 MA	LC1D40A●●	LC1D40A●●
22	50	ATS480D32Y	ATS480D38Y	NSX100HB1 MA	LC1D40A●●	LC1D40A●●
30	50	ATS480D38Y	ATS480D47Y	NSX100HB1 MA	LC1D40A●●	LC1D40A●●
37	50	ATS480D47Y	ATS480D62Y	NSX100HB1 MA	LC1D65A●●	LC1D65A●●
1 5	50	ATS480D62Y	ATS480D75Y	NSX100HB1 MA	LC1D80●●	LC1D80●●
55	50	ATS480D75Y	ATS480D88Y	NSX100HB1 MA	LC1D115••	LC1D115••
75	50	ATS480D88Y	ATS480C11Y	NSX100HB1 MA	LC1D115••	LC1D115••
90	15	ATS480C11Y	ATS480C14Y	NSX250HB1 MA	LC1D150●●	LC1D150●●
110	15	ATS480C14Y	ATS480C17Y	NSX250HB1 MA	LC1D150●●	LC1D150●●
160	50	ATS480C17Y	ATS480C21Y	NSX250HB1 MA	LC1G225••••	LC1G225••••
200	50	ATS480C21Y	ATS480C25Y	NSX400HB1 MicroLogic 1.3 M	LC1G265••••	LC1G265●●●
250	50	ATS480C25Y	ATS480C32Y	NSX400HB1 MicroLogic 1.3 M	LC1G330••••	LC1G330••••
315	50	ATS480C32Y	ATS480C41Y	NSX630HB1 MicroLogic 1.3 M	LC1G400••••	LC1G400•••
100	70	ATS480C41Y	ATS480C48Y	NSX630HB1 MicroLogic 1.3 M	LC1G630••••	LC1G630••••
500	70	ATS480C48Y	ATS480C59Y	NS630bLB MicroLogic 5.0 LR Off	LC1G630••••	LC1G630●●●
60	70	ATS480C59Y	ATS480C66Y	NS630bLB MicroLogic 5.0 LR Off	LC1G800••••	LC1G800•••
30	42	ATS480C66Y	ATS480C79Y	NS800LB MicroLogic 5.0 LR Off	LC1F2600●●	LC1F2600●●
'10	42	ATS480C79Y	ATS480M10Y	NS800LB MicroLogic 5.0 LR Off	LC1F2600●●	LC1F2600●●
900	42	ATS480M10Y	ATS480M12Y	NS1000H MicroLogic 5.0 LR Off	LC1F2600●●	LC1F2600●●
950	42	ATS480M12Y	_	NS1250H MicroLogic 5.0 LR Off	LC1F2600●●	LC1F2600●●

⁽¹⁾ Set Irm current of the circuit breaker (when available) to a minimum of six times the current rating of the soft starter. (2) Replace with the appropriate control circuit voltage code (refer to page 44).

Combinations for customer Altivar Soft Starter ATS480

Motor power	Iq	ATS480		Circuit breaker (1)	Line contactor Bypass contactor (2)	Fast-acting fuses microswitch	with	Fuse disconnector
kW	(kA)	Class 10 Normal duty	Class 20 Heavy duty	Q1 reference	KM1, KM3 reference	FU reference	Size	
3	50	_	ATS480D17Y	GV2L20	LC1D25●●	DF3ER50	14 x 51	GK1EK
4	50	ATS480D17Y	ATS480D22Y	GV2L20	LC1D25●●	DF3ER50	14 x 51	GK1EK
5.5	50	ATS480D22Y	ATS480D32Y	GV2L22	LC1D25●●	DF3FR80	22 x 58	GS1JD3
7.5	50	ATS480D32Y	ATS480D38Y	GV2L32 + GV1L3	LC1D32●●	DF3FR80	22 x 58	GS1JD3
9	35	ATS480D38Y	ATS480D47Y	GV3L40	LC1D80●●	DF3FR100	22 x 58	GS1JD3
11	35	ATS480D47Y	ATS480D62Y	GV3L65	LC1D80●●	DF3FR100	22 x 58	GS1JD3
15	50	ATS480D62Y	ATS480D75Y	GV4L80B	LC1D65A●●	DF400125	00	GS1KKD3
18.5	50	ATS480D75Y	ATS480D88Y	GV4L80B	LC1D80●●	DF400125	00	GS1KKD3
22	50	ATS480D88Y	ATS480C11Y	GV4L115B	LC1D115●●	DF400160	00	GS1LLD3
30	50	ATS480C11Y	ATS480C14Y	GV4L115B	LC1D115●●	DF400160	00	_
37	50	ATS480C14Y	ATS480C17Y	NSX160F MA	LC1D150●●	DF430400	30	_
45	50	ATS480C17Y	ATS480C21Y	NSX250F MA	LC1G185••••	DF430400	30	_
55	50	ATS480C21Y	ATS480C25Y	NSX250F MA	LC1G225••••	DF431700	31	_
75	50	ATS480C25Y	ATS480C32Y	NSX400F MicroLogic 1.3 M	LC1G265•••	DF431700	31	_
90	50	ATS480C32Y	ATS480C41Y	NSX400F MicroLogic 1.3 M	LC1G330••••	DF431700	31	_
110	50	ATS480C41Y	ATS480C48Y	NSX630F MicroLogic 1.3 M	LC1G400•••	DF433800	33	_
132	50	ATS480C48Y	ATS480C59Y	NSX630F MicroLogic 1.3 M	LC1G500•••	DF4331000	33	_
160	50	ATS480C59Y	ATS480C66Y	NS630bN MicroLogic 5.0 LR Off	LC1G630••••	DF4331000	33	_
200	50	ATS480C66Y	ATS480C79Y	NS800N MicroLogic 5.0 LR Off	LC1G630••••	DF42331400	2 x 33	_
220	50	ATS480C79Y	ATS480M10Y	NS800N MicroLogic 5.0 LR Off	LC1G800•••	DF4441600	44	_
250	85	ATS480M10Y	ATS480M12Y	NS1000N MicroLogic 5.0 LR Off	LC1F1000●●	DF4442200	44	_
355	85	ATS480M12Y	_	NS1250N MicroLogic 5.0 LR Off	LC1F2600•• (3)	DF4442200	44	_

230 V power supply, ATS480 connected inside delta												
Motor power	lq	ATS480		Circuit breaker (1)	Line contactor Bypass contactor (2)	Fast-acting fuses		Fuse- disconnector				
kW	(kA)	Class 10 Normal duty	Class 20 Heavy duty	Q1 reference	KM1, KM3 reference	FU reference	Size					
5.5	50	_	ATS480D17Y	GV2L22	LC1D25●●	DF3ER50	14 x 51	GK1EK				
7.5	50	ATS480D17Y	ATS480D22Y	GV2L32 + GV1L3	LC1D32●●	DF3ER50	14 x 51	GK1EK				
9	35	ATS480D22Y	ATS480D32Y	GV3L40	LC1D80●●	DF3FR80	22 x 58	GS1JD3				
15	50	ATS480D32Y	ATS480D38Y	GV4L80B	LC1D65A●●	DF3FR80	22 x 58	GS1JD3				
18.5	50	ATS480D38Y	ATS480D47Y	GV4L80B	LC1D80●●	DF3FR100	22 x 58	GS1JD3				
22	50	ATS480D47Y	ATS480D62Y	GV4L115B	LC1D115••	DF3FR100	22 x 58	GS1JD3				
30	50	ATS480D62Y	ATS480D75Y	GV4L115B	LC1D115••	DF400125	00	GS1KKD3				
37	50	ATS480D75Y	ATS480D88Y	NSX160F MA	LC1D150●●	DF400125	00	GS1KKD3				
45	50	ATS480D88Y	ATS480C11Y	NSX250F MA	LC1G185•••	DF400160	00	GS1LLD3				
55	50	ATS480C11Y	ATS480C14Y	NSX250F MA	LC1G225••••	DF400160	00	_				
75	50	ATS480C14Y	ATS480C17Y	NSX400F MicroLogic 1.3 M	LC1G265••••	DF430400	30	_				
90	50	ATS480C17Y	ATS480C21Y	NSX400F MicroLogic 1.3 M	LC1G330••••	DF430400	30	_				
110	50	ATS480C21Y	ATS480C25Y	NSX630F MicroLogic 1.3 M	LC1G400•••	DF431700	31	_				
132	50	ATS480C25Y	ATS480C32Y	NSX630F MicroLogic 1.3 M	LC1G500•••	DF431700	31	_				
160	50	ATS480C32Y	ATS480C41Y	NS630bN MicroLogic 5.0 LR Off	LC1G630••••	DF431700	31	_				
220	50	ATS480C41Y	ATS480C48Y	NS800N MicroLogic 5.0 LR Off	LC1G800••••	DF433800	43	_				
250	85	ATS480C48Y	ATS480C59Y	NS1000N MicroLogic 5.0 LR Off	LC1F1000●●	DF4331000	43	_				
355	85	ATS480C79Y	ATS480M10Y	NS1250N MicroLogic 5.0 LR Off	LC1F2600●● (3)	DF4442200	44	_				

⁽¹⁾ Set Irm current of the circuit breaker (when available) to a minimum of six times the current rating of the soft starter. (2) Replace with the appropriate control circuit voltage code (refer to page 44).

⁽³⁾ Type 2 coordination is only possible if the fast-acting fuses remain in the motor supply circuit and are not bypassed at the end of starting.

Combinations for customer Altivar Soft Starter ATS480

kW 5.5 7.5	(kA)	Class 10	01		Bypass contactor (2)	Fast-acting fuses		disconnector
	50	Normal duty	Class 20 Heavy duty	Q1 reference	KM1, KM3 reference	FU reference	Size	
7.5	00	-	ATS480D17Y	GV2L20	LC1D25●●	DF3ER50	14 x 51	GK1EK
	50	ATS480D17Y	ATS480D22Y	GV2L20	LC1D25●●	DF3ER50	14 x 51	GK1EK
11	40	ATS480D22Y	ATS480D32Y	GV2L22	LC1D25●●	DF3FR80	22 x 58	GS1JD3
15	40	ATS480D32Y	ATS480D38Y	GV2L32 + GV1L3	LC1D32••	DF3FR80	22 x 58	GS1JD3
18.5	40	ATS480D38Y	ATS480D47Y	GV3L40	LC1D50A●●	DF3FR100	22 x 58	GS1JD3
22	40	ATS480D47Y	ATS480D62Y	GV3L50	LC1D50A●●	DF3FR100	22 x 58	GS1JD3
30	50	ATS480D62Y	ATS480D75Y	GV3L65	LC1D65A●●	DF400125	00	GS1KKD3
37	50	ATS480D75Y	ATS480D88Y	GV4L80N	LC1D80●●	DF400125	00	GS1KKD3
45	50	ATS480D88Y	ATS480C11Y	GV4L115N	LC1D115••	DF400160	00	GS1LLD3
55	50	ATS480C11Y	ATS480C14Y	GV4L115N	LC1D115●●	DF400160	00	_
75	50	ATS480C14Y	ATS480C17Y	NSX160N MA	LC1D150●●	DF430400	30	_
90	50	ATS480C17Y	ATS480C21Y	NSX250N MA	LC1G185••••	DF430400	30	_
110	50	ATS480C21Y	ATS480C25Y	NSX250N MA	LC1G225••••	DF431700	31	_
132	50	ATS480C25Y	ATS480C32Y	NSX400N MicroLogic 1.3 M	LC1G265••••	DF431700	31	_
160	50	ATS480C32Y	ATS480C41Y	NSX400N MicroLogic 1.3 M	LC1G330••••	DF431700	31	_
220	50	ATS480C41Y	ATS480C48Y	NSX630N MicroLogic 1.3 M	LC1G500•••	DF433800	33	_
250	50	ATS480C48Y	ATS480C59Y	NSX630N MicroLogic 1.3 M	LC1G500•••	DF4331000	33	_
315	50	ATS480C59Y	ATS480C66Y	NS630bN MicroLogic 5.0 LR Off	LC1G630•••	DF4331000	33	_
355	50	ATS480C66Y	ATS480C79Y	NS800N MicroLogic 5.0 LR Off	LC1G630•••	DF42331400	2 x 33	_
400	50	ATS480C79Y	ATS480M10Y	NS800N MicroLogic 5.0 LR Off	LC1G800•••	DF4441600	44	_
500	85	ATS480M10Y	ATS480M12Y	NS1000N MicroLogic 5.0 LR Off	LC1F1000●●	DF4442200	44	_
630	85	ATS480M12Y	_	NS1250N MicroLogic 5.0 LR Off	LC1F2600 ●● (3)	DF4442200	44	_

380/4	380/400/415 V power supply, ATS480 connected inside delta												
Motor power	lq	ATS480		Circuit breaker (1)	Line contactor Bypass contactor (2)	Fast-acting fuses		Fuse- disconnector					
kW	(kA)	Class 10 Normal duty	Class 20 Heavy duty	Q1 reference	KM1, KM3 reference	FU reference	Size						
11	40	_	ATS480D17Y	GV2L22	LC1D25●●	DF3ER50	14 x 51	GK1EK					
15	40	ATS480D17Y	ATS480D22Y	GV2L32 + GV1L3	LC1D32●●	DF3ER50	14 x 51	GK1EK					
18.5	40	ATS480D22Y	ATS480D32Y	GV3L40	LC1D50A●●	DF3FR80	22 x 58	GS1JD3					
22	40	ATS480D32Y	ATS480D38Y	GV3L50	LC1D50A●●	DF3FR80	22 x 58	GS1JD3					
30	50	ATS480D38Y	ATS480D47Y	GV3L65	LC1D65A●●	DF3FR100	22 x 58	GS1JD3					
45	50	ATS480D47Y	ATS480D62Y	GV4L115N	LC1D115●●	DF3FR100	22 x 58	GS1JD3					
55	50	ATS480D62Y	ATS480D75Y	GV4L115N	LC1D115●●	DF400125	00	GS1KKD3					
55	50	ATS480D75Y	ATS480D88Y	GV4L115N	LC1D115●●	DF400125	00	GS1KKD3					
75	50	ATS480D88Y	ATS480C11Y	NSX160N MA	LC1D150●●	DF400160	00	GS1LLD3					
90	50	ATS480C11Y	ATS480C14Y	NSX250N MA	LC1G185••••	DF400160	00	_					
110	50	ATS480C14Y	ATS480C17Y	NSX250N MA	LC1G225••••	DF430400	30	_					
132	50	ATS480C17Y	ATS480C21Y	NSX400N MicroLogic 1.3 M	LC1G265••••	DF430400	30	-					
160	50	ATS480C21Y	ATS480C25Y	NSX400N MicroLogic 1.3 M	LC1G330••••	DF431700	31	-					
220	50	ATS480C25Y	ATS480C32Y	NSX630N MicroLogic 1.3 M	LC1G500••••	DF431700	31	_					
250	50	ATS480C32Y	ATS480C41Y	NSX630N MicroLogic 1.3 M	LC1G500••••	DF431700	31	-					
315	50	ATS480C41Y	ATS480C48Y	NS630bN MicroLogic 5.0 LR Off	LC1G630•••	DF433800	33	_					
355	50	ATS480C48Y	ATS480C59Y	NS800N MicroLogic 5.0 LR Off	LC1G630••••	DF4331000	33	_					
400	50	ATS480C59Y	ATS480C66Y	NS800N MicroLogic 5.0 LR Off	LC1G800•••	DF4331000	33	_					
500	50	ATS480C66Y	ATS480C79Y	NS1000N MicroLogic 5.0 LR Off	LC1F1000●●	DF42331400	2 x 33	-					
630	85	ATS480C79Y	ATS480M10Y	NS1250N MicroLogic 5.0 LR Off	LC1F2600●● (3)	DF4442200	44	_					

⁽¹⁾ Set Irm current of the circuit breaker (when available) to a minimum of six times the current rating of the soft starter.

⁽²⁾ Replace with the appropriate control circuit voltage code (refer to page 44).
(3) Type 2 coordination is only possible if the fast-acting fuses remain in the motor supply circuit and are not bypassed at the end of starting.

Combinations for customer Altivar Soft Starter ATS480

Motor power	Iq	ATS480		Circuit breaker (1)	Line contactor Bypass contactor (2)	Fast-acting fuses	Fuse- disconnector	
kW	(kA)	Class 10 Normal duty	Class 20 Heavy duty	Q1 reference	KM1, KM3 reference	FU reference	Size	
5.5	50	_	ATS480D17Y	GV4L25N	LC1D65A●●	DF3ER50	14 x 51	GK1EK
7.5	50	ATS480D17Y	ATS480D22Y	GV4L25N	LC1D65A●●	DF3ER50	14 x 51	GK1EK
11	20	ATS480D22Y	ATS480D32Y	GV4L25N	LC1D65A●●	DF3FR80	22 x 58	GS1JD3
15	20	ATS480D32Y	ATS480D38Y	GV4L50N	LC1D65A●●	DF3FR80 22 x 58		GS1JD3
18.5	20	ATS480D38Y	ATS480D47Y	GV4L50N	LC1D65A●●	DF3FR100	22 x 58	GS1JD3
22	20	ATS480D47Y	ATS480D62Y	GV4L50N	LC1D65A●●	DF3FR100	22 x 58	GS1JD3
30	50	ATS480D62Y	ATS480D75Y	GV4L80N	LC1D65A●●	DF400125	00	GS1KKD3
37	50	ATS480D75Y	ATS480D88Y	GV4L80N	LC1D65A●●	DF400125	00	GS1KKD3
45	40	ATS480D88Y	ATS480C11Y	GV4L80N	LC1D80●●	DF400160	00	GS1LLD3
55	40	ATS480C11Y	ATS480C14Y	GV4L115N	LC1D115●●	DF400160	00	_
75	50	ATS480C14Y	ATS480C17Y	NSX160N MA	LC1D150●●	DF430400	30	_
90	50	ATS480C17Y	ATS480C21Y	NSX250N MA	LC1G150•••	DF430400	30	_
110	50	ATS480C21Y	ATS480C25Y	NSX250N MA	LC1G185••••	DF431700	31	_
132	50	ATS480C25Y	ATS480C32Y	NSX400 MA	LC1G225••••	DF431700	31	_
160	50	ATS480C32Y	ATS480C41Y	NSX400N MicroLogic 1.3 M	LC1G265•••	DF431700	31	_
220	50	ATS480C41Y	ATS480C48Y	NSX630H MicroLogic 1.3 M	LC1G400•••	DF433800	33	_
250	50	ATS480C48Y	ATS480C59Y	NSX630H MicroLogic 1.3 M	LC1G400•••	DF4331000	33	_
355	50	ATS480C59Y	ATS480C66Y	NS630bN MicroLogic 5.0 LR Off	LC1G630•••	DF4331000	33	_
400	50	ATS480C66Y	ATS480C79Y	NS800N MicroLogic 5.0 LR Off	LC1G630•••	DF42331400	2 x 33	_
500	50	ATS480C79Y	ATS480M10Y	NS800N MicroLogic 5.0 LR Off	LC1G800•••	DF4441600	44	_
630	85	ATS480M10Y	ATS480M12Y	NS1000N MicroLogic 5.0 LR Off	LC1F1000●●	DF4442200	44	_
710	85	ATS480M12Y	_	NS1250N MicroLogic 5.0 LR Off	LC1F2600●● (3)	DF4442200	44	_

Motor power	lq	ATS480		Circuit breaker (1)	Line contactor Bypass contactor (2)	Fast-acting fuses	Fuse- disconnector		
kW	(kA)	Class 10 Normal duty	Class 20 Heavy duty	Q1 reference	KM1, KM3 reference	FU reference	Size		
7.5	50	-	ATS480D17Y	GV2L20 + LA9LB920	LC1D25●●	DF3ER50	14 x 51	GK1EK	
9	50	ATS480D17Y	ATS480D22Y	GV2L20 + LA9LB920	LC1D25●●	DF3ER50	14 x 51	GK1EK	
11	20	ATS480D22Y	ATS480D32Y	GV2L20 + LA9LB920	LC1D25●●	DF3FR80	22 x 58	GS1JD3	
18.5	20	ATS480D32Y	ATS480D38Y	GV2L32 + LA9LB920	LC1D25●●	DF3FR80	22 x 58	GS1JD3	
22	20	ATS480D38Y	ATS480D47Y	NSX100H MA	LC1D80●●	DF3FR100	22 x 58	GS1JD3	
30	20	ATS480D47Y	ATS480D62Y	NSX100H MA	LC1D80●●	DF3FR100	22 x 58	GS1JD3	
37	50	ATS480D62Y	ATS480D75Y	NSX100H MA	LC1D150●●	DF400125	00	GS1KKD3	
45	50	ATS480D75Y	ATS480D88Y	NSX100H MA	LC1D150●●	DF400125	00	GS1KKD3	
55	40	ATS480D88Y	ATS480C11Y	NSX100H MA	LC1D150●●	DF400160	00	GS1LLD3	
75	50	ATS480C11Y	ATS480C14Y	NSX160H MA	LC1D150●●	DF400160	00	_	
90	50	ATS480C14Y	ATS480C17Y	NSX160H MA	LC1G185••••	DF430400	30	_	
110	50	ATS480C17Y	ATS480C21Y	NSX160H MA	LC1G185••••	DF430400	30	_	
132	50	ATS480C21Y	ATS480C25Y	NSX250H MA	LC1G225••••	DF431700	31	_	
160	50	ATS480C25Y	ATS480C32Y	NSX400H MicroLogic 1.3 M	LC1G265••••	DF431700	31	_	
220	50	ATS480C32Y	ATS480C41Y	NSX400H MicroLogic 1.3 M	LC1G400•••	DF431700	31	_	
250	40	ATS480C41Y	ATS480C48Y	NSX630H MicroLogic 1.3 M	LC1G400•••	DF433800	33	_	
315	50	ATS480C48Y	ATS480C59Y	NSX630H MicroLogic 1.3 M	LC1G500•••	DF4331000	33	_	
400	50	ATS480C59Y	ATS480C66Y	NS630bH MicroLogic 5.0 LR Off	LC1G800•••	DF4331000	33	_	
450	50	ATS480C66Y	ATS480C79Y	NS800H MicroLogic 5.0 LR Off	LC1G800•••	DF42331400	2 x 33	_	
500	50	ATS480C79Y	ATS480M10Y	NS800H MicroLogic 5.0 LR Off	LC1F1000●●	DF4441600	44	_	
630	85	ATS480M10Y	ATS480M12Y	NS1000H MicroLogic 5.0 LR Off	LC1F2600●● (3)	DF4442200	44	_	
800	85	ATS480M12Y	_	NS1250H MicroLogic 5.0 LR Off	LC1F2600●● (3)	DF4442200	44	_	

⁽¹⁾ Set Irm current of the circuit breaker (when available) to a minimum of six times the current rating of the soft starter.

⁽²⁾ Replace with the appropriate control circuit voltage code (refer to page 44).
(3) Type 2 coordination is only possible if the fast-acting fuses remain in the motor supply circuit and are not bypassed at the end of starting.

Combinations for customer Altivar Soft Starter ATS480

kW	(kA)	Iq ATS480 Circuit bro			Bypass contactor (2)	J		Fuse- disconnector
		Class 10 Normal duty	Class 20 Heavy duty	Q1 reference	KM1, KM3 reference	FU reference	Size	
11	50	_	ATS480D17Y	NSX100HB1 MA	LC1D80●●	DF3ER50	14 x 51	GK1EK
15	50	ATS480D17Y	ATS480D22Y	NSX100HB1 MA	LC1D80●●	DF3ER50	14 x 51	GK1EK
18.5	20	ATS480D22Y	ATS480D32Y	NSX100HB1 MA	LC1D80●●	DF3FR80	22 x 58	GS1JD3
22	20	ATS480D32Y	ATS480D38Y	NSX100HB1 MA	LC1D80●●	DF3FR80	22 x 58	GS1JD3
30	20	ATS480D38Y	ATS480D47Y	NSX100HB1 MA	LC1D150●●	DF3FR100	22 x 58	GS1JD3
37	20	ATS480D47Y	ATS480D62Y	NSX100HB1 MA	LC1D150●●	DF3FR100	22 x 58	GS1JD3
45	25	ATS480D62Y	ATS480D75Y	NSX100HB1 MA	LC1D150●●	DF400125	00	GS1KKD3
55	25	ATS480D75Y	ATS480D88Y	NSX100HB1 MA	LC1D150●●	DF400125	00	GS1KKD3
75	40	ATS480D88Y	ATS480C11Y	NSX100HB1 MA	LC1D150●●	DF400160	00	GS1LLD3
90	50	ATS480C11Y	ATS480C14Y	NSX250HB1 MA	LC1G185•••	DF400160	00	_
110	50	ATS480C14Y	ATS480C17Y	NSX250HB1 MA	LC1G225••••	DF430400	30	_
160	50	ATS480C17Y	ATS480C21Y	NSX250HB1 MA	LC1G225••••	DF430400	30	_
200	50	ATS480C21Y	ATS480C25Y	NSX250HB1 MA	LC1G265••••	DF431700	31	_
250	50	ATS480C25Y	ATS480C32Y	NSX400HB1 MicroLogic 1.3 M	LC1G330••••	DF431700	31	_
315	50	ATS480C32Y	ATS480C41Y	NSX630HB1 MicroLogic 1.3 M	LC1G400•••	DF431700	31	_
400	40	ATS480C41Y	ATS480C48Y	NSX630HB1 MicroLogic 1.3 M	LC1G630••••	DF433800	33	_
500	50	ATS480C48Y	ATS480C59Y	NS630bLB MicroLogic 5.0 LR Off	LC1G630•••	DF4331000	33	_
560	50	ATS480C59Y	ATS480C66Y	NS630bLB MicroLogic 5.0 LR Off	LC1G800•••	DF4331000	33	_
630	50	ATS480C66Y	ATS480C79Y	NS800LB MicroLogic 5.0 LR Off	LC1F2600●● (3)	DF42331400	2 x 33	_
710	50	ATS480C79Y	ATS480M10Y	NS800LB MicroLogic 5.0 LR Off	LC1F2600●● (3)	DF4441600	44	_
900	42	ATS480M10Y	ATS480M12Y	NS1000H MicroLogic 5.0 LR Off	LC1F2600●● (3)	DF4442200	44	_
950	42	ATS480M12Y	_	NS1250H MicroLogic 5.0 LR Off	LC1F2600●● (3)	DF4442200	44	_

⁽¹⁾ Set Irm current of the circuit breaker (when available) to a minimum of six times the current rating of the soft starter.
(2) Replace with the appropriate control circuit voltage code (refer to page 44).
(3) Type 2 coordination is only possible if the fast-acting fuses remain in the motor supply circuit and are not bypassed at the end of starting.

Combinations for customer Altivar Soft Starter ATS480

Soft starters for asynchronous motors Line contactor references

Line contactor w	eforence table													
Line contactor re		01			1.									
Basic reference	Power supply		rol volta	ĭ										
	AC	24	42	48	110	115	220	230	240	380	400	415	440	500
LC1D18D150 (1)	50/60 Hz	B7	D7	E7	F7	FE7	M7	P7	U7	Q7	V7	N7	R7	S7
LC1D18D65 (2)	50 Hz	B5	D5	E5	-	-	-	P5	-	-	-	-	-	-
LC1D80D115	50 Hz	B5	D5	E5	F5	FE5	M5	P5	U5	Q5	V5	N5	R5	S5
LC1D80D115	60 Hz	В6	-	E6	F6	-	M6	-	U6	Q6	-	-	R6	-
	DC	12	24	36	48	60	72	110	125	220	250	440		
LC1D18D38 (3)	U 0.71.25 Uc	JD	BD	CD	ED	ND	SD	FD	GD	MD	UD	RD		
LC1D40AD65A (3)	U 0.751.25 Uc	JD	(5)	(5)	(5)	(5)	(5)	(5)	(5)	(5)	(5)	RD	_	
LC1D80D95	U 0.851.1 Uc	JD	BD	CD	ED	ND	SD	FD	GD	MD	UD	RD	_	
	U 0.751.2 Uc	JW	BW	CW	EW	-	SW	FW	_	MW	-	_	_	
LC1D115150 (4)	U 0.751.2 Uc	-	BD	-	ED	ND	SD	FD	GD	MD	UD	RD		
	DC (low consumption)	5	12	20	24	48	110	220	250					
LC1D18D38 (3)	U 0.81.25 Uc	AL	JL	ZL	BL	EL	FL	ML	UL					
	AC/DC (low consumption)													
LC1D18D150	See TeSys D Green, page I	38/4 of	TeSys	catalo	g									
	AC	24	48	110	115	120	208	220	230	240	380	400	415	440
LC1F10002600	40400 Hz (coil LX1F)	-	-	F7	-	G7	-	M7	P7	U7	Q7	V7	N7	R7
	DC	24	48	110	125	220	230	250	400	440				
LC1F10002600	(coil LX4F)	-	-	FD	GD	MD	-	UD	-	RD				
	AC/DC	24	48	48	130	100	.250	200	.500					
LC1G150G500		BEE	4	EHE	٧	KUEI	٧	LSEA	4					
LC1G630G800	-	_		EHE	٧	KUEI	٧	LSEA	١	_				

⁽¹⁾ D115 and D150 coils with built-in suppression as standard, by bidirectional peak limiting diode.
(2) Not available with «connection for lugs or bars».
(3) Coils with integral suppression device fitted as standard, by bidirectional peak limiting diode.

⁽⁵⁾ For these coil voltages, choose from TeSys D Green contactors. Same product reference radical, just add BBE coil voltage code for 24 V DC, BNE for 24-60 V AC/DC, EHE for 48-130 V AC/DC, KUE for 100-250 V AC/DC. Example: LC1D40ABBE




⁽⁴⁾ Coil with built-in suppression device as standard.

Soft starters for asynchronous motors Soft starters



Soft starters Overall dimensions		
Reference	WxHxD	
Reference	mm	in.
ATS480D17Y	160 x 275 x 203	6.30 x 10.83 x 7.99
ATS480D22Y	160 x 275 x 203	6.30 x 10.83 x 7.99
ATS480D32Y	160 x 275 x 203	6.30 x 10.83 x 7.99
ATS480D38Y	160 x 275 x 203	6.30 x 10.83 x 7.99
ATS480D47Y	160 x 275 x 203	6.30 x 10.83 x 7.99
ATS480D62Y	190 x 290 x 247	7.48 x 11.42 x 9.72
ATS480D75Y	190 x 290 x 247	7.48 x 11.42 x 9.72
ATS480D88Y	190 x 290 x 247	7.48 x 11.42 x 9.72
ATS480C11Y	190 x 290 x 247	7.48 x 11.42 x 9.72
ATS480C14Y	200 x 340 x 272	7.87 x 13.39 x 10.71
ATS480C17Y	200 x 340 x 272	7.87 x 13.39 x 10.71
ATS480C21Y	320 x 380 x 277	12.60 x 14.96 x 10.91
ATS480C25Y	320 x 380 x 277	12.60 x 14.96 x 10.91
ATS480C32Y	320 x 380 x 277	12.60 x 14.96 x 10.91
ATS480C41Y	400 x 670 x 314	15.75 x 26.38 x 12.36
ATS480C48Y	400 x 670 x 314	15.75 x 26.38 x 12.36
ATS480C59Y	400 x 670 x 314	15.75 x 26.38 x 12.36
ATS480C66Y	400 x 670 x 314	15.75 x 26.38 x 12.36
ATS480C79Y	770 x 890 x 329	30.31 x 35.04 x 12.95
ATS480M10Y	770 x 890 x 329	30.31 x 35.04 x 12.95
ATS480M12Y	770 x 890 x 329	30.31 x 35.04 x 12.95

Soft starters for asynchronous motors Line chokes



Line chokes		
Overall dimensions		
Reference	WxHxD	
	mm	in.
VZ1L015UM17T	130 x 155 x 80	5.12 x 6.10 x 3.15
VZ1L030U800T	155 x 170 x 120	6.10 x 6.69 x 4.72
VZ1L040U600T	175 x 200 x 130	6.89 x 7.87 x 5.12
VZ1L070U350T	180 x 200 x 150	7.09 x 7.87 x 5.91
VZ1L150U170T	270 x 234 x 147	10.63 x 9.21 x 5.79
VZ1L250U100T	270 x 237 x 190	10.63 x 9.33 x 7.48
VZ1L325U075T	300 x 260 x 206	11.81 x 10.24 x 8.11
VZ1L530U045T	380 x 415 x 225	14.96 x 16.34 x 8.86
VZ1LM10U024T	455 x 420 x 300	17.91 x 16.54 x 11.81
VZ1LM14U016T	400 x 490 x 330	15.75 x 19.29 x 12.99

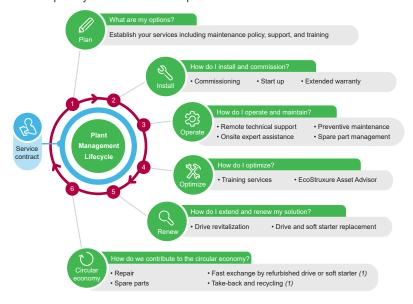
Variable speed drives and soft starters

A whole world of Services for your drives and soft starters by Schneider Electric



Support and services offer by Schneider Electric

Variable speed drives and soft starters are an important part of your operation, with downtime having a significant impact on your business. Protecting that investment through comprehensive services means that you can continue to deliver optimally throughout the lifecycle of your drive and soft starter. Our range of services is designed to help you get more out of your drives and soft starters, your operation, and to improve your environmental impact.





Install

- Extended Warranty service helps you control your maintenance costs. Schneider Electric will provide a replacement drive and soft starter or repair the product on site during a period of one or three years more than the standard warranty, in all conditions covered by the extended warranty.
- Start-up service is the first essential step in maintenance and optimal operational performance of the drive or soft starter. Our comprehensive review checks up to 100 parameters and is especially designed for drives and soft starters in simple applications.
- Commissioning service ensures a reliable start for operations with more complex applications and drive systems. The unique requirements of your process need to be carefully considered to ensure efficient operations.



- Preventive Maintenance service performs predetermined maintenance actions according to a product-specific schedule. The work is carried out by certified technical experts following Schneider Electric instructions. This service minimizes unplanned downtime and extends your equipment lifetime.
- Remote Technical Support brings you expert product assistance over the phone, email, chat, or web for any technical questions relating to your drives and soft starters, including configuration, diagnostics, and maintenance. Our global support team is multi-lingual with support available up to R&D level experts if needed.
- On-Site Expert Assistance service offers you highly skilled field service experts to troubleshoot and resolve drive or soft starter equipment-related matters at your site, as a back-up source of expertise for your personnel.
- Spare Part Management service identifies and manages your critical spare parts either on your site or offsite. This service ensures that you have access to the spares you need without having to invest in capital to maintain the stock.





Field Services (continued)

Variable speed drives and soft starters

A whole world of Services for your drives and soft starters by Schneider Electric



Support and services offer by Schneider Electric (continued) Optimize

- Training service offers eLearning, classroom, and onsite training provision to enhance the technical installation, commissioning, and maintenance competencies of your personnel. Added competence translates into further process efficiency and reliability, as well as employee satisfaction.
- EcoStruxure Asset Advisor service enables you to move from reactive to predictive maintenance and access actionable insight provided by the advisor. The service predicts drive- and motor-related actions through connected devices and advanced algorithms monitored by Schneider Electric's experts.



Renew

- Drive Revitalization is an excellent choice if you prefer to use your aging drives longer and want to extend their service life with affordable and comprehensive inspection and replacement of all critical parts.
- Drive and soft starter replacement involves modernizing equipment by replacing the previous aged or obsolete product with a new one matched to the purpose. The service can be extended with engineering in case the device and process requires more advanced engineering.



Circular economy

- Spare Parts are available from our local, regional, and global stocks. Original
 equipment parts from Schneider Electric are reliable and easily available. They
 will help to keep your product in operation for longer.
- Repair allows you to extend the life of your drive or soft starter. The affected product can be replaced, or repaired on site or at our repair centers, depending on the type of product in question.
- Fast Exchange by refurbished drive or soft starter (1) gives a second life to inoperative drives or soft starters. In this case, we offer an immediate exchange with a replacement refurbished drive or soft starter and take back the product, repair it, and keep it ready for the next exchange.
- Take-back and recycling (1) is the last step to improve your environmental impact. Unrepairable products are dismantled, raw materials are collected and given a second life. Up to 85% of the product components can be recycled.



Service contracts secure recovery, availability, and outcome

Service contracts manage the safety and performance of your assets through well-defined maintenance plans tailored to your operational needs. The predefined service contract – Advantage Service Plan – and fully customizable "à la carte" service contract are built from the services in the "Operate" and "Optimize" phases and service levels defining availability, response, and lead times matching your particular needs. You will enjoy priority access to Schneider Electric support when you need it, as well as having an expert partner to plan the long-term evolution of your drives and soft starters.



mySchneider app

With the mySchneider app you have easy 24/7 access to product information and expert support. All registered users have access to additional features, such as real-time notifications, order tracking, product pricing, and availability. The mySchneider app is available for download from the IOS and Android app store.

Schneider Electric – helping you succeed

Schneider Electric, the leader in digital transformation of energy management and automation, has operations in more than 100 countries. With this global footprint we have certified field service representatives, regional expert and advanced level support up to product R&D to provide you the right support across the lifecycle of your drives and soft starters. Furthermore, we offer an extensive network of local and global repair centers and a logistics chain that underpins our ability to respond to your needs.

To order services or find out more, please contact your local Schneider Electric service center.

(1) Services available in countries that have the right structure and capabilities.

Soft starters for asynchronous motors Product reference index

#		ATS480D62Y	18	GS1JD3	40	TSXCANCADD03	31	VZ1L015UM17T	27
190NTC00005	29		27		41	TSXCANCADD1	31		32
490NTC00015	29		36 45		42 43	TSXCANCB100	30		46
490NTW00002	29	ATS480D75Y	18	GS1KKD3	40	TSXCANCB300	30	VZ1L030U800T	27 32
490NTW00002U	29	A10400D731	27	COTRICES	41	TSXCANCB50	30		46
490NTW00005	29		36		42	TSXCANCBDD3	31	VZ1L040U600T	27
490NTW00005U	29	.==	45	0041100	43	TSXCANCBDD5	31		32
490NTW00012	29	ATS480D88Y	18 27	GS1LLD3	40 41	TSXCANCD100	30		46
490NTW00012U	29		36		42	TSXCANCD300	30	VZ1L070U350T	27 32
			45		43	TSXCANCD50	30		46
Α		ATS480M10Y	18	GV1L3	40	TSXCANKCDF180T	30	VZ1L150U170T	27
ATS480C11Y	18		27 36		41	TSXCANTDM4	31		32
	27 36		45	GV2L20	36				46
	45	ATS480M12Y	18		37 40	V		VZ1L250U100T	27 32
ATS480C14Y	18		27		41	VW3A1104R10	23		46
	27		36 45		42		25	VZ1L325U075T	27
	36 45		70	GV2L22	36	VW3A1104R100	23 25		32
ATS480C17Y	18	D			37 40	VW3A1104R30	23		46
A. 0-1000 11 1	27	DF3ER50	40		41	V V 3A 11041(30	25	VZ1L530U045T	27 32
	36		41	GV2L32	36	VW3A1104R50	23		32 46
	45		42 43		37		25	VZ1LM10U024T	27
ATS480C21Y	18 27	DF3FR100	43		40 11	VW3A1105	34		32
	36	DESERTOO	41		41 42	VW3A1111	24	VZ1LM14U016T	27
	45		42	GV3L40	36	VW3A1112	25		32
ATS480C25Y	18		43	0.02.0	37	VW3A1113	22	1/201/101	46
	27 36	DF3FR80	40 41		40	VW3A1114	23	VZ3V481	21
	36 45		41	0.101.50	41	VW3A3607	27	VZ3V4811	21
ATS480C32Y	18		43	GV3L50	41		31	VZ3V482	21
	27	DF400125	40	GV3L65	36 37	VW3A3608	27	VZ3V483	21
	36		41		40		30	VZ3V484	21
ATO 4000 44V	45		42 43		41	VW3A3618	27 30	VZ3V485	21
ATS480C41Y	18 27	DF400160	40	GV4L115B	36	//M2 A 2620	27	Z	
	36	51 400 100	41		40	VW3A3628	31	ZB5AZ905	23
	45		42	GV4L115N	38 41	VW3A3647	27	ZDOAZ300	25
ATS480C48Y	18	DE 40004 400	43		42		31		
	27 36	DF42331400	40 41	GV4L25N	38	VW3A3720	27		
	45		42		42		29		
ATS480C59Y	18		43	GV4L50N	38	VW3A8127	34		
	27	DF430400	40		42	VW3A8306R	28		
	36 45		41 42	GV4L80B	36 40	VW3A8306R03	25		
ATS480C66Y	18		43	CVALOON		\###0 A 0000D 40	28		
A104000001	27	DF431700	40	GV4L80N	37 38	VW3A8306R10	25 28		
	36		41		41	VW3A8306R30	25		
100100000000000000000000000000000000000	45		42 43		42		28		
ATS480C79Y	18 27	DF4331000	43	L		VW3A8306RC	25		
	36	51 700 1000	41	LA9F702	27		28		
	45		42		33	VW3A8306TF03	25		
ATS480D17Y	18		43	LA9F703	27		28		
	27 26	DF433800	40		33	VW3A8306TF10	25		
	36 45		41 42	LA9F704	27	\###@ A N O A D D O O	28		
ATS480D22Y	18		43		33	VW3CANCARR03	30		
	27	DF4441600	40	LA9LB920	42	VW3CANCARR1	30		
	36		41	LU9AD7	31	VW3CANTAP2	31		
ATO 400 DOOM	45		42 43	LU9GC3	25	VW3G48106	27 33		
ATS480D32Y	18 27	DF4442200	40		28	VW3G48107	27		
	36	J	41	T		71100-10101	33		
	45		42	TCSCAR013M120	30	VW3G48108	27		
ATS480D38Y	18		43	TCSCAR01NM120	31		33		
	27 36	G		TCSEGWB131W	23	VW3G48109	27		
	45	GK1EK	40	TCSMCNAM3M002P	34		33		
ATS480D47Y	18		41	TCSXCNAMUM3P	25	VX4G4801	21		
	27		42	TSXCANCA100	30	VY1G480C01	21		
	36 45		43	TSXCANCA300	30	VY1G480M01	21		
	40				-				





Learn more about our products at www.se.com

The information provided in this documentation contains general descriptions and/or technical characteristics of the performance of the products contained herein. This documentation is not intended as a substitute for and is not to be used for determining suitability or reliability of these products for specific user applications. It is the duty of any such user or integrator to perform the appropriate and complete risk analysis, evaluation and testing of the products with respect to the relevant specific application or use thereof. Neither Schneider Electric nor any of its affiliates or subsidiaries shall be responsible or liable for misuse of the information contained herein.

Design: Schneider Electric Photos: Schneider Electric

Schneider Electric Industries SAS

Head Office 35, rue Joseph Monier - CS 30323 F-92500 Rueil-Malmaison Cedex France

DIA2ED2210602EN January 2022 - V1.0